	esla, Inc. ervice Bulletin		Replace Driver Sun Visor Due To Missing Labels	
SB-19-15-003				
October 9, 2019				
Classification			Section/Group	Mobile Service
Recall Bulletin			15 - Interior Trim	Can Perform (where permitted)
Model Year	Model		Country/Region	Version
2019	Model 3		United States, Canada	All
The model(s) and m applicability of this b			al approximation of the affected VIN list. Refer to the VIN/Bulletin Tracker or Custome	r/Vehicle profile to determine

Recall Bulletin: Recall Bulletins are mandatory service procedures that must be carried out by Tesla-certified Service Centers. Recall work performed by uncertified technicians could lead to unsafe conditions or voided warranty provisions.

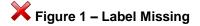
Condition

Some Model 3 vehicles were manufactured without labels on the driver sun visor.

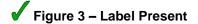
Correction

If the driver sun visor labels are missing (Figures 1 and 2), replace the sun visor with the correct part that contains the labels (Figures 3 and 4).











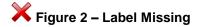




Figure 4 – Label Present

Correction Description	Correction	Time
Inspect Driver Sun Visor; Labels Already Installed	S011915003	0.05
Replace Driver Sun Visor With Correct Part Containing Labels	S021915003	0.10

Part Number	Description	Quantity
Parts Required 1088738-01-l	SUN VISOR ASSEMBLY, LH PROVIDENCE NORTH AMERICA	1

These part numbers were current at the time of publication. Use the revisions listed or later, unless otherwise specified in the Parts Catalog.

Procedure

Inspect the driver sun visor for missing labels:

- If one or both labels are missing (Figures 1 and 2), replace the driver sun visor (refer to Service Manual procedure 15051002).
- If the labels are present (Figures 3 and 4), discontinue this procedure.

