Rearrangements of *a*-Triketones

By HAROLD KWART, *† RICHARD W. SPAYD, and E. NEIL GIVENS (Department of Chemistry, University of Delaware, Newark, Delaware 19711)

and CLAIR J. COLLINS

(Chemistry Division, Oak Ridge National Laboratory, Oak Ridge, Tennessee)

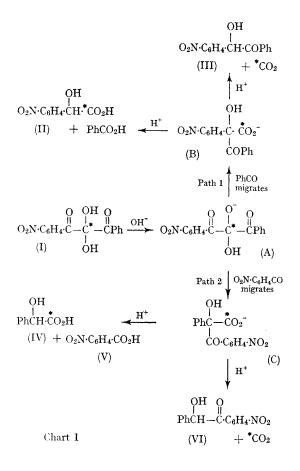
THE base-catalyzed rearrangement of diphenyl triketone has been explained¹ as a conventional benzilic acid rearrangement,² in which base attack on the central carbonyl is followed by migration of a benzoyl group. In 1961 we demonstrated³ with ¹⁴C-labelling that alloxan is converted by the base into alloxanic acid through a mechanism which involves shift of a nitrogen to an adjacent carbon. The foregoing result was rationalized by presuming base attacks one of the *terminal* carbonyl groups.

Since both diphenyl triketone and alloxan form stable hydrates with the middle carbonyl, we were puzzled about their different behaviour. Further, the earlier mechanism¹ was based entirely on tracer results relating to benzoin and carbon dioxide, in which the benzoin isolated comprised only about

† Temporary address: Department of Chemistry, University of Pisa, Pisa, Italy.

5% of the total yield. The benzoic and mandelic acids formed were assumed⁴ to arise through an intermediate common to all four products.

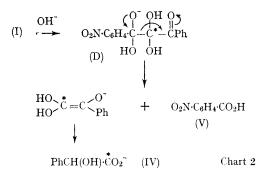
We now report on the rearrangement, in weakly basic, aqueous media, of phenyl p-nitrophenyl triketone monohydrate (I), labelled with ¹⁴C in the middle carbonyl. In several experiments we isolated none of the products of benzoyl migration (Path 1, Chart 1), but instead obtained p-nitrobenzoic (V) and mandelic (IV) acids in yields of 79



and 66% respectively. The mandelic acid (IV) possessed the same radioactivity as the initial triketone (I), but the *p*-nitrobenzoic acid was non-radioactive. It is, of course, possible to explain these results if we assume that *p*-nitrobenzoyl migrates (Path 2) in preference to benzoyl (Path 1). Because of the greater electrophilicity⁵ of *p*-nitrobenzoyl with respect to benzoyl, however, we regard the foregoing explanation as completely untenable and propose instead that hydroxyl ion

attacks (I) at the carbonyl adjacent to p-nitrophenyl, and that the intermediate (D) so formed undergoes direct cleavage to yield p-nitrobenzoic (V) and mandelic (IV) acids (see Chart 2).

Our present results indicate the base-catalyzed rearrangements of triketones are more complicated than previously^{1,3} suspected, and we believe an alternative mechanism for the rearrangement of alloxan (Chart III), involving cleavage and recyclization must now be considered. The very small amounts^{1,4} of benzoin (*ca.* 5%) isolated in the base-catalyzed rearrangement of diphenyl triketone are, at present, still best represented by the conventional mechanism (Path 1, Chart 1).

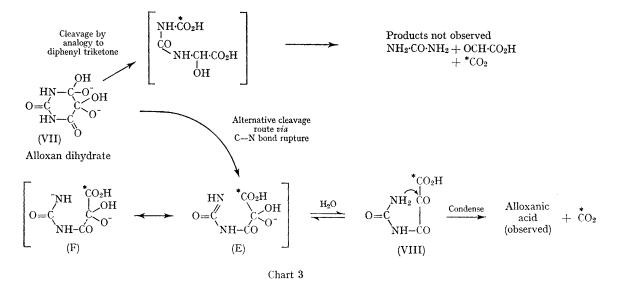


Both labelled diphenyl triketone (IX) and (I), when treated with strong acid, yield products whose nature exclude the *aryl* migration mechanism considered by Schönberg and Azzam.⁶ For

$$PhCO \cdot C(OH)_2 \cdot COPh$$
 (IX)

instance, the triketone (IX), when treated with 1:1 H_2SO_4 -benzene at 20°, yields benzoin (85% yield) containing insignificant amounts of ¹⁴C. The triketone (I), however, also forms the cleavage products, unlabelled (V) (34%) and labelled (IV) (41%), alongside of a non-radioactive product (50%) whose composition suggests it could have arisen via benzoyl migration.

Our tracer results, therefore, appear to be at variance with expectation based on both the hypotheticalacid⁶-and base¹-catalyzed mechanisms of diaryl triketone rearrangement. We conclude now that the base-catalyzed reaction is predominantly a C-C cleavage resulting from repulsions developed when four hydroxylic functions (or their equivalent) are substituted on the bonded carbons. The acid-catalyzed reaction takes an



entirely different course than predicted,6 and, depending on substitution in the aryl moieties, gives products consistent with the occurrence of either or both benzoyl migration and C-C cleavage.

This research was sponsored by the U.S. Atomic Energy Commission under contract with the Union Carbide Corporation.

(Received, March 2nd, 1967; Com. 200.)

- J. D. Roberts, D. R. Smith, and C. C. Lee, J. Amer. Chem. Soc., 1951, 63, 618.
 S. Selman and J. F. Eastham, Quart. Rev., 1960, 14, 221.
 H. Kwart, R. W. Spayd, and C. J. Collins, J. Amer. Chem. Soc., 1961, 83, 2579.
 See also R. De Neufville and H. von Pechman, Ber., 1890, 23, 3381.
 D. M. C. Martin, Charles, Charles, Charles, Charles, Chem. Soc., 197, 1980.

- ⁵ D. Y. Curtin and C. S. Russell, J. Amer. Chem. Soc., 1951, 73, 5160; see also D. Y. Curtin and M. L. Poutsma, ibid., 1962, 84, 4887, 4892.
 - ⁶ A. Schönberg and R. C. Azzam, J. Org. Chem., 1958, 23, 286.