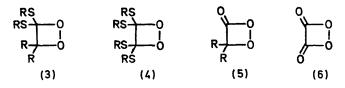
## Singlet Oxygen Addition to Thioethylenes<sup>1</sup>

By WALDEMAR ADAM\* and JU-CHAO LIU

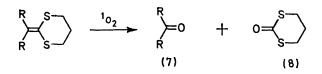
(Department of Chemistry, University of Puerto Rico, Rio Piedras, Puerto Rico 00931)

Summary Singlet molecular oxygen adds to dithio- and tetrathio-ethylenes to form unstable 1,2-dioxetans which cleave into carbonyl products.

A RECENT report<sup>2</sup> ascribes the lack of reactivity of tetrathioethylenes towards electrophilic and dienophilic reagents to the reduced double bond character of the olefinic bond. We now report preliminary results on the photo-oxidation of di- and tetra-substituted ethylenes, respectively (1) and (2). The initial stimulus to photo-oxidize these olefins with singlet oxygen was derived from the possibility of preparing 3,3-dithio- and 3,3,4,4-tetrathio-1,2-dioxetans, (3) and (4), respectively, which may act as precursors to the as yet unknown  $\alpha$ -peroxylactones (5) and carbon dioxide dimer (6).<sup>3</sup>



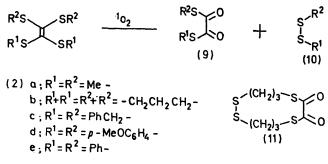
Methylene chloride solutions of the dithioethylenes (1a-c), prepared by the addition of 2-lithio-2-trimethylsilyl-1,3-dithian to the respective ketones (7),<sup>4</sup> were treated at  $-78^{\circ}$  with singlet oxygen, generated photochemically from triplet molecular oxygen by dinaphthylthiophen sensitization.<sup>5</sup> Monitoring of the reaction mixture by t.l.c.,



(1)  $a_{1}R = Ph - b_{1}R + R = -CH_{2}CH_{2}CH_{2} - c_{3}R + R =$ 

i.r., and n.m.r. showed that singlet oxygen was consumed by the dithioethylenes at relative rates (1a) < (1b) < (1c). Work-up of the reaction mixtures by column chromatography gave as major products ketones (7) and 2-oxo-1,3dithian (8), as confirmed by comparison of t.l.c. retention times and i.r. and n.m.r. spectra with the authentic materials Some photo-oxidation on sulphur occurred as a side reaction.<sup>6</sup> The dithioethylenes (1) were stable towards the photolysis conditions in the absence of oxygen and towards molecular oxygen in the dark.

Under the above conditions for the tetrathioethylenes  $(2\mathbf{a}-\mathbf{e})$ , all prepared by triethylphosphite coupling of the respective trithiocarbonates,<sup>7</sup> the relative ease of photooxidation was  $(2\mathbf{a}) \simeq (2\mathbf{b}) > (2\mathbf{c}) > (2\mathbf{d}) >> (2\mathbf{e})$ . This ordering, *i.e.* alkylthio faster than arylthio, is of course in agreement with the electrophilic nature of singlet oxygen.<sup>8</sup> Again the tetrathioethylenes (2) were stable towards the photolysis conditions in the absence of molecular oxygen and towards molecular oxygen in the dark. Column chromatography of the reaction mixtures afforded the dithio-oxalates (9) and disulphides (10) as the major



products, all identified by comparison of the t.l.c. retention times and i.r. and n.m.r. spectral data with the authentic materials. The case of (2b) is interesting since the cyclic dithio-oxalate (11) was obtained. (11) is a novel substance whose structure is based on elemental analysis, molecular weight, and i.r. and n.m.r. spectral data. When (2c) was treated with singlet oxygen generated from the triphenylphosphite-ozone complex, the same products (9c) and (10c) were formed.

On the basis of our preliminary data we suggest that the 1,2-dioxetans (3) and (4) were formed during the photooxidation of (1) and (2), respectively, since these precursors account most economically for the formation of the observed products. Efforts to isolate the 1,2-dioxetans (3) and (4) and use them as synthetic intermediates to the  $\alpha$ -peroxylactones (5) and carbon dioxide dimer (6) are in progress. However, our work does not support the interpretation that dipolar resonance structures diminish the double bond character of the ethylenic bond in (2) in a significant way, as was suggested to explain the "inertness" of tetrathioethylenes (1).<sup>2</sup>

We thank the National Science Foundation, the Petroleum Research Fund of the American Chemical Society, and the A.P. Sloan Foundation for financial support. We thank Prof. Seebach, University of Giessen (Germany), for supplying research samples of some of the thioethylenes.

(Received, November 1st, 1971; Com. 1890.)

- <sup>1</sup> Presented in part at the 162nd National Meeting of the American Chemical Society, Washington, D.C., September 12-17, 1971. <sup>2</sup> D. L. Coffen, J. Amer. Chem. Soc., 1971, 93, 2258.

- <sup>2</sup> D. L. Cotten, J. Amer. Chem. 50c., 1971, 95, 2205.
  <sup>3</sup> L. J. Bollyky, J. Amer. Chem. Soc., 1970, 92, 3220.
  <sup>4</sup> D. Seebach, personal communication.
  <sup>5</sup> S. Mazur and C. S. Foote, J. Amer. Chem. Soc., 1970, 92, 3225; P. D. Bartlett and A. P. Schaap, *ibid.*, p. 3223.
  <sup>6</sup> C. S. Foote and J. W. Peters, J. Amer. Chem. Soc., 1971, 93, 3795.
  <sup>7</sup> E. J. Corey and G. Märkel, Tetrahedron Letters, 1967, 320.
  <sup>8</sup> C. S. Foote, Accounts Chem. Res., 1968, 1, 104.