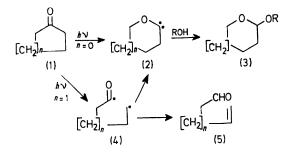
## Structural Requirements for the Photochemical Ring Expansion of Dihydrofuran-3(2H)-ones to Cyclic Acetals

By Peter Yates,\* Ashok K. Verma, and Janet C. L. Tam

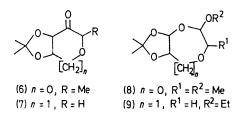
(Lash Miller Chemical Laboratories, University of Toronto, Toronto, Ontario, Canada M5S 1A1)

Summary Evidence is presented that photochemical ring expansion of dihydrofuran-3(2H)-ones to cyclic acetals takes place when the substitution pattern of the furanones is such that  $\alpha$ -cleavage of the C(3)-C(4) bond occurs.

THE photochemical ring expansion of cyclic ketones (1) in alcoholic solvents to cyclic acetals (3) is considered to proceed via cyclic oxacarbenes (2).<sup>1</sup> Although the reaction is general for cyclobutanones,<sup>2</sup> reports of the ring expansion of other carbocyclic ketones are limited to cyclopentanones incorporated into bridged ring systems and/or having an  $\alpha$  carbon atom incorporated into a cyclopropane ring. It has been proposed<sup>1,3</sup> that in the case of these cyclopenta-



nones ring expansion occurs because structural features inhibit the formation of the enal (5) from the biradical (4) resulting from  $\alpha$ -cleavage of (1) and/or facilitate the formation of oxacarbene (2) from (4).† In this context the recent report<sup>4</sup> that the 3-oxacycloalkanones (6) and (7) undergo efficient photochemical ring expansion to the acetals (8) and (9) was of considerable interest. We report now on an investigation designed to delineate the structural features that lead to ring expansion of dihydrofuran-3(2H)-ones in general.



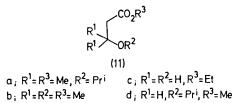
The photochemistry of (10a) in methanol has been shown<sup>5</sup> to give (11a) and other products derived from the keten (12) formed via  $\alpha$ -cleavage of the C(2)-C(3) bond to

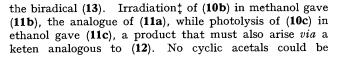
 $\dagger$  In the case of cyclobutanones the formation of (2) from (1) may occur in a concerted fashion without the intermediacy of (4) (see ref. 2).

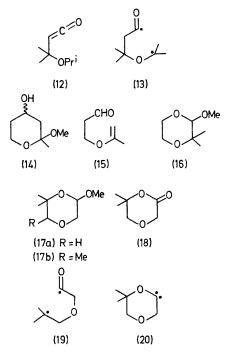
 $\ddagger$  Irradiations were carried out on 1—5% solutions in the presence of Na<sub>2</sub>CO<sub>3</sub> (see ref. 1) in quartz tubes with a 450 W Hanovia medium pressure Hg lamp. New compounds were characterized by elemental analysis and/or high resolution mass spectrometry and by i.r. and <sup>1</sup>H n.m.r. spectroscopy.



a;  $R^1 = R^2 = R^4 = R^5 = Me_1R^3 = H$  d;  $R^1 = R^2 = Me_1R^3 = R^4 = R^5 = H$ b;  $R^1 = R^2 = R^3 = H$ ;  $R^4 = R^5 = Me$  e;  $R^1 = R^2 = R^4 = R^5 = H$ ,  $R^3 = Me$ c;  $R^1 = Me_1R^2 = R^3 = R^4 = R^5 = H$  f;  $R^1 = R^2 = R^4 = H$ ,  $R^3 = R^5 = Me$ 







J.C.S. Снем. Сомм., 1976

detected in the total photolysates obtained from (10a), (10b), or (10c). Irradiation of (10d) in methanol gave the ketenderived ester (11d) together with (14), which is considered to be derived from the aldehyde (15), and a very small amount (ca. 2%) of the oxacarbene-derived product (16). It may be noted that, in accord with expectation,<sup>1</sup> the dihydrofuranones (10a-d) all undergo cleavage of the C(2)-C(3) bond exclusively and give, at most, minor amounts of oxacarbene-derived products.

Irradiation of compounds (10e) and (10f) in methanol, however, gave the oxacarbene-derived acetals (17a) and (17b)§ as the only major products; the structure of (17a) was confirmed by oxidation with Jones reagent to the lactone (18) and comparison of this with an independently synthesized sample. Compounds (10e) and (10f) resemble (6) in undergoing exclusive cleavage of the C(3)-C(4) bond of the dihydrofuranone ring. It may be concluded that the structural requirement for the significant production of oxacarbene-derived products from dihydrofuran-3(2H)-

ones is a substitution pattern such that cleavage of the C(3)-C(4) rather than the C(2)-C(3) bond occurs. Furthermore the presence of the annular oxygen atom must play a vital role since simple five-membered carbocyclic ketones do not undergo photochemical ring expansion. In the cases of (6), (10e), and (10f) there is no apparent reason why the presence of the annular oxygen atom should lead to inhibition of keten or enal formation from an intermediate biradical, e.g., (19), any more than it should in the cases of (10a) and (10d). Thus, in terms of our earlier proposals,<sup>1,3</sup> we suggest that the function of the dihydrofuranone annular oxygen atom in (6), (10e), and (10f) is to stabilize and thereby facilitate the formation of the oxacarbene, e.g., (20).

We thank the National Research Council of Canada for support.

(Received, 17th August 1976; Com. 954.)

§ Obtained as a mixture of anomers.

<sup>1</sup> P. Yates and R. O. Loutfy, Accounts Chem. Res., 1975, 8, 209; P. Yates, J. Photochem., 1976, 5, 91.

<sup>2</sup> N. J. Turro and D. R. Morton, Adv. Photochem., 1974, 9, 197; W.-D. Stohrer, P. Jacobs, K. H. Kaiser, G. Wiech, and G. Quinkert, Fortschr. Chem. Forsch., 1974, 46, 181.

<sup>8</sup> P. Yates and J. C. L. Tam, *J.C.S. Chem. Comm.*, 1975, 737.
<sup>4</sup> P. M. Collins, N. N. Oparaeche, and B. R. Whitton, *J.C.S. Chem. Comm.*, 1974, 292.

<sup>5</sup>G. Hagens, J. P. Wasacz, M. Joullié, and P. Yates, J. Org. Chem., 1970, 35, 3682.