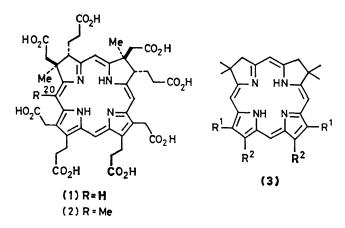
Synthesis of the Isobacteriochlorin Macrocycle: A Photochemical Approach

By PETER J. HARRISON, CHRISTOPHER J. R. FOOKES, and ALAN R. BATTERSBY* (University Chemical Laboratory, Lensfield Road, Cambridge CB2 1EW)

Summary The isobacteriochlorin macrocycle is synthesised by a mild route in which the key step is a photochemical cyclisation. It has been shown recently that the isobacteriochlorin¹⁻⁴ (1) and the corresponding 20-methyl derivative^{5,6} (2), probably as their dihydro-derivatives, are important for

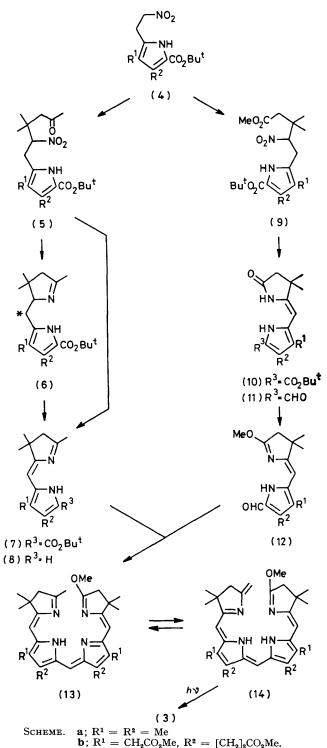
the biosynthesis of vitamin B_{12} ; these studies^{1,3-6} also led to the illustrated structures for the natural products (1) and (2). The substance (1), named sirohydrochlorin, had been isolated earlier⁷ (its structure was not fully known at that time) as the metal-free form of the prosthetic group in the enzyme sulphite reductase.

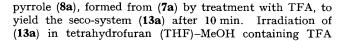
Only small amounts of the natural materials (1) and (2) are available so their synthesis is of great interest. No rational route to the isobacteriochlorin macrocycle was known until 1979⁸ and a simpler alternative method has been recently outlined.⁹ The present strategy was based on the joining of eastern and western dipyrrolic components and we hoped this approach would be compatible with the acetate and propionate side-chains present in the longer-term targets, the natural materials (1) and (2). The successful route[†] to (3a) and (3b) is outlined here (Scheme).



The product (5a)[‡], m.p. 122—123 °C, 73%, from Michael addition of the nitroethylpyrrole (4a)[‡] to mesityl oxide in *NN*-dimethylformamide (DMF) using Bu₄N⁺F⁻ (2 h) was reduced with zinc-acetic acid and then with titanium(III) chloride¹⁰ during 7 h to yield the imine (6a)[‡], m.p. 68— 73 °C, 93%. Lead tetra-acetate in acetic acid (30 min) introduced an acetoxy-group at the starred site of (6a) and elimination of acetic acid with HCO₂H-CH₂Cl₂ (18 h) then afforded the conjugated imine (7a)[‡], m.p. 152—154 °C, 49%.

The other component (12a) was also prepared from (4a) by analogous Michael addition in DMF at 50 °C to methyl 3-methylbut-2-enoate yielding (9a)[±], m.p. 104-106 °C, 66%. This was reduced with zinc-acetic acid for 1 h at 70 °C and then with titanium(III) chloride for 1.5 h to yield the lactam[‡], m.p. 199-200 °C, 88%. Introduction of additional unsaturation by the above lead tetra-acetate procedure at 40 °C and elimination of acetic acid using toluene-p-sulphonic acid in boiling CH2Cl2 (2 h) gave (10a)[‡], m.p. 187-189 °C, 74%. This was formylated by treatment with trifluoroacetic acid (TFA) and trimethylorthoformate11 (total 30 min) and the resulting aldehyde (11a)⁺, m.p. 221-222 °C, 86%, was converted by Me₃O+-BF₄- and Hunig's base in CH₂Cl₂ (2 h) into the iminoether (12a)[‡], m.p. 132–134 °C, 76% based on unrecovered starting material. This in methanol condensed with the



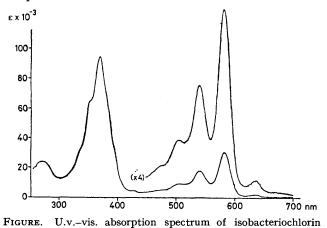


[†] This route stemmed from earlier work in this laboratory by Dr. L. A. Reiter using nitrones as intermediates (to be published separately).

[‡] Fully characterised new compound; prepared at room temperature unless otherwise stated.

(**3b**) in methyl acetate.

and Hunig's base (ca. 0.3% of each) for 2 h with a tungsten lamp gave the crystalline isobacteriochlorin (3a) in 27% overall yield from the precursors (7a) and (12a); this decomposed rather than melted. Photochemical cyclisation of the 18π -tautomer (14a), followed by loss of methanol, is a plausible mechanism for this transformation.



This approach was also successful for the isobacteriochlorin (3b) carrying acetic and propionic residues. The eastern component (12b) was synthesised analogously to (12a), the yields being (9b)[‡], 60%, the intermediate lactam[‡], 91%, (10b)[‡], 86%, (11b)[‡], 88%, and (12b)[‡], 76%. A change was necessary for the other component (7b). The adduct (5b), 73%, was converted into its nitronate anion and reduced with titanium(III) chloride12 to yield the unsaturated imine (7b)[‡] directly, 31% overall. Condensation of the corresponding α -free pyrrole (8b), prepared as for (8a), with the aldehyde (12b) gave the seco-system $(13b) \rightleftharpoons (14b)$. Irradiation then yielded the isobacteriochlorin (3b); in 33% overall yield from the pyrrolic precursors (7b) and (12b); its absorption spectrum is shown in the Figure.

The mild conditions for this route, particularly in the final cyclisation step, and its success for the construction of the isobacteriochlorin (3b) make it attractive for the synthesis of sirohydrochlorin (1).

(Received, 8th May 1981; Com. 545.)

§ An X-ray structure analysis of (3a) will be published elsewhere.

¹ A. R. Battersby, K. Jones, E. McDonald, J. A. Robinson, and H. R. Morris, *Tetrahedron Lett.*, 1977, 2213; A. R. Battersby, E. McDonald, H. R. Morris, M. Thompson, D. C. Williams, V. Ya. Bykhovsky, N. I. Zaitseva, and V. N. Bukin, *ibid.*, p. 2217. ² K. H. Bergman, R. Deeg, K. D. Gneuss, H. P. Kriemler, and G. Müller, *Z. Physiol. Chem.*, 1977, 358, 1315.

⁴ K. H. Bergman, K. Deeg, K. D. Gheuss, H. P. Knemler, and G. Muller, Z. Physiol. Chem., 1971, 358, 1515.
 ³ A. R. Battersby, E. McDonald, M. Thompson, and V. Ya. Bykhovsky, J. Chem. Soc., Chem. Commun., 1978, 150.
 ⁴ A. I. Scott, A. J. Irwin, L. M. Siegel, and J. N. Shoolery, J. Am. Chem. Soc., 1978, 100, 316.
 ⁵ A. R. Battersby, G. W. J. Matcham, E. McDonald, R. Neier, M. Thompson, W.-D. Woggon, V. Ya. Bykhovsky, and H. R. Morris, J. Chem. Soc., Chem. Commun., 1979, 185; N. G. Lewis, R. Neier, E. McDonald, and A. R. Battersby, *ibid.*, p. 541.
 ⁶ G. Miller, K. D. Grausse, H. P. Kriemler, A. I. Scott, and A. L. Irvin, L. Am. Chem. Soc. 1970, 101, 2855.

⁶ G. Müller, K. D. Gneuss, H. P. Kriemler, A. I. Scott, and A. J. Irwin, J. Am. Chem. Soc., 1979, 101, 3655.
⁷ M. J. Murphy, L. M. Siegel, H. Kamin, and D. Rosenthal, J. Biol. Chem., 1973, 248, 2801, and references therein.
⁸ F.-P. Montforts, S. Ofner, V. Rasetti, A. Eschenmoser, W.-D. Woggon, K. Jones, and A. R. Battersby, Angew. Chem., Int. Ed. Engl., 1979, 18, 675.

P. Naab, R. Lattmann, C. Angst, and A. Eschenmoser, Angew. Chem., Int. Ed. Engl., 1980, 19, 143.

Cf. R. J. Snow, C. J. R. Fockes, and A. R. Battersby, J. Chem. Soc., Chem. Commun., 1981, 524.
 P. S. Clezy, C. J. R. Fockes, and A. J. Liepa, Aust. J. Chem., 1972, 25, 1979.

¹² J. E. McMurry and J. Melton, J. Org. Chem., 1973, 38, 4367.