(S)-o-N-(N-Benzylprolyl)aminobenzaldehyde and (S)-o-N-(N-Benzylprolyl)aminoacetophenone as Reagents for Asymmetric Synthesis of Threonine

Yuuri N. Belokon',* Irina E. Zel'tzer, Michail G. Ryzhov, Marina B. Saporovskaya, Vladimir I. Bakhmutov, and Vasili M. Belikov

Institute of Organoelement Compounds of the U.S.S.R. Academy of Sciences, Moscow, U.S.S.R.

Chiral aldehydes and ketones, derivatives of proline and piperidine-2-carboxylic acid have been synthesized and their Schiff bases with glycine form copper complexes which were hydroxyethylated with acetaldehyde; decomposition of the complexes obtained gave threonine with an optical purity of up to 97—100% and with threo/allo ratios of up to 19:1, and the chiral reagents can be recovered and reused with no loss of optical purity of the threonine.

The main disadvantage of chemical methods for the synthesis of (S)-amino-acids resides in the necessity to resolve racemic amino-acids and racemise their (R)-enantiomers.¹ To eliminate this disadvantage, there has been an intensive search for effective methods for asymmetric synthesis of amino-acids² and enantiomeric enrichment of racemic α -amino-acids, obviating the resolution stage.³⁻⁵ Earlier we reported on the use of a chiral aldehyde [enantiomers of 1-(N,N-dimethyl-aminomethyl)-2-formylcymanthrene] for asymmetric synthesis of ThrGly from GlyGly with an optical purity of 98%.⁵ However, this cymanthrene derivative carries out asymmetric transformations only with dipeptides and cannot be used for direct asymmetric synthesis of amino-acids.

We report here the synthesis of the chiral reagents (1)—(4), which are derivatives of (S)-proline and (S)- or (R)-piperidine-2-carboxylic acid, and on their use for the asymmetric synthesis of threonine from glycine and acetaldehyde.

Compounds (2)—(4) were obtained in 30—50% yields by condensation of the hydrochlorides of *N*-benzylprolyl chloride or *N*-benzylpiperidine-2-carbonyl chloride with *o*aminobenzaldehyde or *o*-aminoacetophenone in the twophase system $CH_2Cl_2-H_2O$ at 25 °C, with the water layer at pH 8. Compound (1) was obtained by condensation of *N*formylproline with *o*-aminobenzaldehyde, the *N*-formyl group being removed in the subsequent formation of the copper complex of the Schiff base with the amino-acid.

The Schiff bases of compounds (1)—(4) with amino-acids in MeOH give the complexes with copper(II) in Scheme 1. The structures were assigned by physical and chemical methods. The copper complexes of the Schiff bases of reagents (1)—(4) with Gly in methanolic sodium methoxide react with acetaldehyde, giving a mixture of intermediate threonine complexes, from which threonine can be isolated with chemical yields of 80—100% and the initial reagents (1)—(4) with recoveries of 70—90% (Scheme 1). The asymmetric yield of threonine and the threo/allo ratio are presented in Table 1.

In a typical experiment, to a stirred solution of (S)-(3) (1 mmol) in methanolic NaOMe (0.14 M; 10 ml) at room temperature was added a solution of CuSO₄.5H₂O (1.1 mmol) in water (3 ml), followed by a solution of Gly (1.1 mmol) in methanolic NaOMe (1 M; 1.1 ml), and the solution was then stirred for a further 15 min. The solution was diluted with

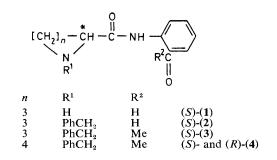
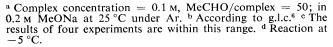
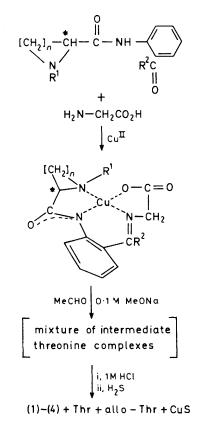


Table 1. Enantiomeric composition of threonine obtained in the hydroxyethylation of the copper(II) complexes of (1)—(4) and Gly.

	Reactiona	Thr/	Enantiomeric purity, % ^b	
Reagent	time/h	allo-Thr	Threonine	Allothreonine
(S)-(1)	1	2.8	4 (<i>R</i>)	6 (<i>S</i>)
(S) - (1)	4	2.5	3 (<i>R</i>)	Racemate
(S)-(2)	0.5	4.9	58 (R)	12 (S)
(S)-(2)	1	5.6	$56-60 (R)^{c}$	Racemate
(S)-(2)	4	5.8	61 (R)	16 (R)
(S) - (2)	19ª	9.7	65 (R)	30 (R)
(S)-(3)	1	3.8	92 (R)	100(R)
(S) - (3)	4	19	97—100 (R)	100 (R)
(R)-(4)	1	10	89 (S)	90 (S)
(R)- (4)	3	12	92 (S)	100 (S)
(S)-(4)	3	11	92 (<i>R</i>)	100 (<i>R</i>)





Scheme 1

H₂O and extracted with CHCl₃. Upon evaporation, (*S*)-(3)-Gly-Cu^{II} was obtained in quantitative yield (0.44 g). To a solution of this complex and MeCHO (50 mmol) in anhydrous MeOH (5.2 ml), methanolic NaOMe (1 M; 2 ml) was added under argon, and the mixture was kept at 25 °C for 1 h. HCl (1 M) was then added, and the resulting solution was diluted with H₂O and treated with H₂S. CuS was filtered off, and washed with H₂O and CHCl₃. The combined water layers were neutralized and extracted with CHCl₃. The combined organic layers were evaporated giving 0.28 g (85% recovery) of (*S*)-(3). The amino-acids were isolated from the water solution on a 'Dowex-50' resin in 80—100% yield (g.l.c.).

The retrieved (S)-(3) can be repeatedly used for the asymmetric synthesis of Thr with no loss of optical purity of the latter.

Received, 23rd July 1981; Com. 889

References

1 Y. Izumi, I. Chibata, and T. Itoh, Angew. Chem., Int. Ed. Engl., 1978, 17, 176.

- 2 J. W. ApSimon and R. P. Seguin, *Tetrahedron*, 1979, 35, 2797; J. P. Morrison, W. F. Masler, and S. Hathaway, 'Catalysis in Organic Synthesis,' eds. P. N. Rylander and H. Greenfield, Academic Press, New York-San Francisco-London, 1976, p. 203.
- S. Shibata, H. Matsushita, M. Noguchi, M. Saburi, and S. Yoshikawa, *Chem. Lett.*, 1978, 1305; S. Shibata, H. Matsushita, K. Kato, M. Noguchi, M. Saburi, and S. Yoshikawa, *Bull. Chem. Soc. Jpn.*, 1979, 52, 2938; M. Yamaguchi, S. Yamatsu, T. Furusawa, S. Yano, M. Saburi, and S. Yoshikawa, *Inorg. Chem.*, 1980, 19, 2010.
- 4 L. Duhamel and J.-C. Plaquevent, J. Am. Chem. Soc., 1978, 100, 7415.
- 5 Yu. N. Belokon', I. E. Zel'tzer, N. M. Loim, V. A. Tsiryapkin, Z. N. Parnes, D. N. Kursanov, and V. M. Belikov, J. Chem. Soc., Chem. Commun., 1979, 789; Yu. N. Belokon', I. E. Zel'tzer, N. M. Loim, V. A. Tsiryapkin, G. G. Aleksandrov, D. N. Kursanov, Z. N. Parnes, Yu. T. Struchkov, and V. M. Belikov, Tetrahedron, 1980, 36, 1089.
- 6 S. Makaparksin, P. Birrel, E. Gil-Av, and J. Oro, J. Chromatogr. Sci., 1970, 8, 177; M. B. Saporovskaya, E. A. Paskonova, S. B. Nikitina, S. V. Vitt, and V. M. Belikov, Izv. Akad. Nauk S.S.S.R., Ser. Khim., 1974, 676; S. V. Vitt, M. B. Saporovslaya, E. A. Paskonova, S. B. Nikitina, and V. M. Belikov, *ibid.*, p. 1318.