Base-catalysed Acyl Migrations in myo-Inositol Dibenzoates

Sung-Kee Chung* and Young-Tae Chang

Department of Chemistry, Pohang University of Science & Technology, Pohang, 790-784, Korea

Base-catalysed isomerizations of readily available I(1,4)Bz₂ and its derivatives efficiently provided all nine regioisomers of IBz₂ and the kinetic behaviour of the benzoyl-migration has been studied.

Since the first report that D-myo-inositol-1,4,5-trisphos-phate(1,4,5-IP₃) acts as a second messenger through mobilising Ca²⁺ from intracellular stores,¹ the study of the chemistry and biology of the inositol phosphates has seen a rapid progress.² Several other myo-inositol polyphosphates (IP_ns) including another putative second messenger, 1,3,4,5-IP₄, were also found in living systems and studies to elucidate their functions are in progress. Research on the biological functions of IP_ns would be facilitated by the availability of complete sets of natural and synthetic compounds in quantities. Some of the all possible 63 IP_n isomers,[†] have been synthesised by independent chemical routes, but the complete preparation of all possible IP_n regioisomers has not yet been achieved.³

One of the key problems in the syntheses of inositol phosphates is to prepare suitable, selectively protected inositol intermediates. We have been interested in the syntheses of all possible IP_n isomers, and our synthetic strategy is based on the facile generation of regioisomers of myo-inositol benzoates(IBz) as the key intermediates. Recently we have accomplished the total syntheses of all nine regioisomers in the IP_4 set by way of IBz_2 intermediates.⁴

The acyl group migration to its neighbouring hydroxy under acidic or basic conditions has been well known in carbohydrates. The review on the chemistry of *myo*-inositol by Shvets⁵ states that acyl migration is almost equally probably in *trans*-and *cis*-directions. But Meek *et al.* reported that the benzoyl migration in I(1,4)Bz₂(1c) selectively gave I(2,4)Bz₂(1f), the *cis*-migrated compound as the major product in 60% aq. pyridine at 100 °C. 6 We have reexamined these conditions for possible adoption in our synthesis of IP_n regioisomers. The reported conditions did not show much selectivity, instead gave a mixture of all possible nine IBz₂ regioisomers. Therefore, we investigated the kinetic profiles of the benzoyl migrations in IBz₂.

We chose the readily available 1c, and its monoacetal derivatives 2, 3 as the starting materials for our study. The nine regioisomers of $IBz_2(1a-i)$ generated from 1c by treatment with aq. pyridine could be nicely analysed by HPLC. The increasing order of the HPLC retention time of these isomers has been found to be I-1,4(1c),2,4(1f),2,5(1g),1,5(1d),1,2(1a),4,6(1i),

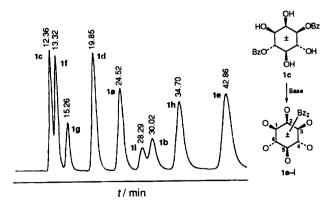


Fig. 1 HPLC traces of IBz₂ isomers. Separation of nine IBz₂ isomers on RP 18 Alltech column ($250 \times 4.6 \text{ mm}$) using SP 8800 Ternary pump and SP 8450 UV–VIS detector ($\lambda_{\text{max}} = 230 \text{ nm}$). Relative peak areas were determined by an SP 4290 integrator. The mobile phase was acetonitrile–water (20:80) at a flow rate of 2 ml min⁻¹. The structural assignments are as follows: $\mathbf{1a}(1,2\text{-IBz}_2)$, $\mathbf{1b}(1,3)$, $\mathbf{1c}(1,4)$, $\mathbf{1d}(1,5)$, $\mathbf{1e}(1,6)$, $\mathbf{1f}(1,6)$, $\mathbf{1g}(2.5)$, $\mathbf{1h}(4,5)$, $\mathbf{1i}(4,6)$.

1,3(1b), 4,5(1h), 1,6(1e)Bz₂ (Fig. 1).⁴ when partially protected derivatives of $I(1,4)Bz_2$, 2 and 3 were subjected to the 60% aq. pyridine conditions and then 80% aqueous acetic acid at reflux, two sets of five isomers of IBz_2 were obtained from the limited benzoyl group migrations (Fig. 2).

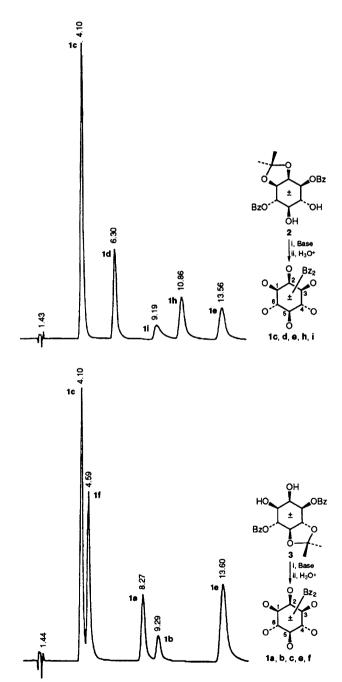


Fig. 2 Separation of five inositol dibenzoate isomers. The HPLC conditions were the same as Fig. 1 except that the mobile phase was acetonitrile—water (22:78).

t/min

From the kinetic profiles of 1c, 2, 3 at various temperatures (Fig. 3), it is quite clear that the cis-1,2-benzoyl migration is generally faster than the trans migration as expected, and that the initial product distributions are largely due to one migrations and then slowly followed up by two migrations to reach the equilibrium mixture [Fig. 3, (a), (c)]. The temperature variation showed substantial effects on the overall migration rate to the equilibrium, but not much on the cis/trans selectivity. With compound 2, no discernible selectivity was observed under all conditions examined, suggesting that the energy barriers in the available trans migrations in 2 are similar.

In order to understand the nature of the migratory behavior we have also subjected compounds 1c and 3 to various other

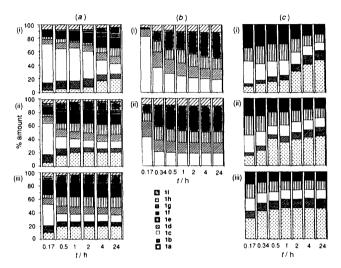


Fig. 3 Kinetic profiles of IBz₂ isomerisation. (a) Aq. pyridine-catalysed isomerisation of **1c** was measured at 60 (i), 80 (ii) and 100 °C (iii). (b) Aq. pyridine-catalysed isomerisation of **2** at 80 (i) and 100 °C (ii) followed by hydrolysis. (c) Aq. pyridine-catalysed isomerisation of **3** at 60 (i), 80 (ii) and 100 °C (iii) followed by hydrolysis.

Table 1

			Product distribution								
Run	Substrate	Conditions ^a	1a	1b	1c	1d	1e	1f	1g	1h	1i
1	3	py-toluene (1:1) 100 °C, 1 h	_	_	89			11		_	_
2	3	py, 100 °C, 1 h	_		80	_		20		_	
3	3	py–DMF (1:1) 100 °C, 1 h							_		
4	3	Py-H ₂ O (9:1) 100 °C, 1 h		2	64	_	7	27	_		
5	3	py-H ₂ O (8:2) 80 °C, 1 h	1		48	_	15	36	_	_	
6	3	py–H ₂ O (8:2) 100 °C, 10 min	36	12	24		17	11	_	_	_
7	3	THF (Na ₂ CO ₃)		_	74	_	9	17	_	_	_
8	3	room temp., 1 d DMF (Na ₂ CO ₃)			29	_	24	47	_	_	_
9	3	room temp., 2 h DMF (Na ₂ CO ₃)	6	2	27	_	20	45			
10	1c	room temp., 4 h py-H ₂ O (9:1)	12	4	33	12	8	16	7	3	5
11	1c	60 °C, 1 h DMF (Na ₂ CO ₃)	_		92			8		_	
12	1c	room temp., 2 h DMF (Na ₂ CO ₃) room temp., 40 h	2	4	48	5	6	26	3	_	6

^a The benzoyl migrations were carried out under the indicated conditions by using the substrate (2 mg) and the solvent (2 ml). All reactions were homogeneous except those employing Na₂CO₃ (100 mg). In the case of 3, the acetonide protecting group was hydrolysed in boiling aq. acetic acid before analysis.

reaction conditions and the results are shown in Table 1. Several trends are clearly discernible. From the data in entries 1-3, the cis-migration rate in 3 increases with the increasing solvent polarity.‡ The entries 4-6 show that an increasing amount of water facilitates the migration, but the initially observed cis/ trans selectivity slowly disappears with the increasing reaction time under these conditions. The product distribution in entry 6 was found to represent essentially the equilibrium mixture. The same solvent polarity effect on the migration rate and the loss of the cis/trans selectivity could be seen with sodium carbonate base at room temperature (entries 7-9). The benzoyl migration in 1c showed similar trends (entries 10-13). With sodium carbonate base in DMF, the migration in 1c took place more slowly than in 3 (entries 8–9 vs. 11–12). The cis/trans selectivity of the migration in 1c in aq. pyridine could not be improved by lowering the reaction temperature (entry 10).

These results might be explained on the basis of the following. (i) The cis-migrations generally involve lower activation energies than the competing trans-migrations because of the apparent geometric advantages. § (ii) The benzoyl migration involves a tetrahedral intermediate, which is more polar than the starting material and thus better stabilized by more polar solvent environment, and proceeds at a faster rate in polar solvents such as aq. pyridine and DMF. The effect of water on the reaction rate appears to be primarily due to its polarity rather than its protic nature. (iii), The reasonably high cis/trans selectivity observed in 3 as opposed to 1c is most likely due to its rigid conformation which is more conducive to the cismigration. In order to obtain a good cis/trans selectivity in compounds such as 1c with flexible conformations, one needs to find conditions which allow reasonably fast migrations while conformational rigidity is maintained. Our mechanistic and synthetic studies on the acyl migrations are in progress with the aids of X-ray crystallography, spectroscopy and computational methods

Financial support from Korea Science & Engineering Foundation/Center for Biofunctional Molecules, and Ministry of Education/Basic Science Research Fund is gratefully acknowledged.

Received, 20th September 1994; Com. 4/05725B

Footnotes

† No. of isomers. IP:4(6), IP₂:9(15), IP₃:12(20), IP₄:9(15), IP₅:4(6), IP₆:1. Total 39 regioisomers (enantiomerically 63). ‡ Solvent polarity is defined as polarity index, P', which is a measure

for pyridine = 5.3, pyridine-toluene (1:1) = 3.9, pyridine-DMF (1:1) = 5.9, pyridine-water (9:1) = 5.8, pyridine-water (8:2) = 6.3, THF = 4.0, DMF = 6.4 (see ref. 7).

§ From the X-ray crystal structure of 3, the distances of O(1)···O(2) for *cis*-migration and O(3)···O(4) for *trans*-migration are found to be 2.800 Å and the somewhat longer 2.875 Å, respectively.

References

- 1 R. H. Michell, Biochem. Biophys. Acta., 1975, 425, 81.
- 2 M. J. Berridge, Nature, 1993, 361, 315.
- 3 For reviews on the recent syntheses of inositol phosphate derivatives and their structural analogues, see: *Inositol Phosphates and Derivatives*, ed. A. B. Reitz, ACS Symp. Ser., 463, ACS, Washington DC, 1991; B. V. L. Potter, Nat. Prod. Rep., 1990, 1; D. C. Billington, The Inositol Phosphates, Chemical Synthesis and Biological Significance, VCH; Weinheim, 1993.
- 4 S. K. Chung and Y. T. Chang, preceding paper.
- 5 V. I. Shvets, Russ. Chem. Rev., 1974, 43, 488.
- 6 J. L. Meek, F. Davidson and F. W. Hobbs, Jr., J. Am. Chem. Soc., 1988, 110, 2317.
- 7 L. R. Snyder, J. Chromatogr., 1974, 92, 223.