Terminal hydrochalcogenido and bridging selenido derivatives of magnesium supported by tris(3-*p*-tolylpyrazolyl)hydroborate ligation: the syntheses and structures of $[Tp^{p-Tol}]MgEH$ (E = S, Se) and $\{[Tp^{p-Tol}]Mg\}_2Se$

Prasenjit Ghosh and Gerard Parkin*

Department of Chemistry, Columbia University, New York, New York 10027, USA

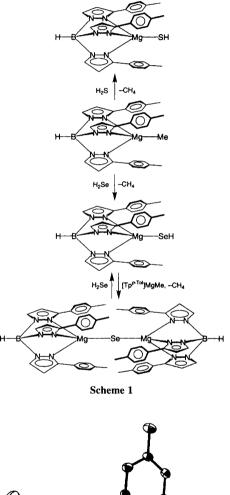
The first structurally characterized monomeric hydrosulfido and hydroselenido complexes of magnesium, $[Tp^{p-Tol}]MgEH (E = S, Se)$, are synthesized by the reaction of $[Tp^{p-Tol}]MgMe$ with H₂S and H₂Se, respectively; the hydroselenido complex reacts with $[Tp^{p-Tol}]MgMe$ to give the dinuclear bridging selenido complex $\{[Tp^{p-Tol}]Mg\}_2Se$.

In contrast to the many examples of complexes with Mg–O bonds,¹ complexes with bonds between magnesium and the heavier chalcogens (S, Se, Te) are surprisingly rare.^{2,3} Consequently, a detailed comparison of the reactivity of magnesium–chalcogen bonds as a function of the chalcogen is yet to be described. For this reason, we have sought to synthesize a series of well defined magnesium chalcogenolate complexes that may be amenable to reactivity studies. In this paper, we report the use of tris(3-*p*-tolylpyrazolyl)hydroborato ligation⁴ to prepare the first structurally characterized terminal hydrosulfido and hydroselenido complexes of magnesium, [Tp^{*p*-Tol}]MgEH (E = S, Se). In addition, we also describe the conversion of the terminal hydroselenido complex [Tp^{*p*-Tol}]MgSeH to its linear bridging selenido derivative {[Tp^{*p*-Tol}]Mg}₂Se.

The terminal hydrosulfido and hydroselenido derivatives [Tp^{p-Tol}]MgSH and [Tp^{p-Tol}]MgSeH are conveniently obtained via cleavage of the Mg-C bond of the alkyl derivative [Tpp-Tol]MgMe⁵ with H₂S and H₂Se, respectively (Scheme 1).⁶ While excellent evidence for the identification of [Tp^{p-Tol}]-MgSH and [Tpp-Tol]MgSeH was obtained by NMR spectroscopy,7 definitive characterization as monomeric terminal hydrochalcogenido complexes was provided by X-ray diffraction (Fig. 1).† [Tp^{p-Tol}]MgSH and [Tp^{p-Tol}]MgSeH are the first structurally characterized terminal hydrosulfido and hydroselenido complexes of magnesium, so that the lengths of the Mg-SH [2.348(2) Å] and Mg-SeH [2.465(2) Å] bonds are of particular interest. Few other complexes with unbridged Mg-E (E = S, Se) bonds have been structurally characterized, but those structures that have been determined exhibit bond lengths that are comparable to those in [Tp^{p-Tol}]MgSH and [Tp^{p-Tol}]Mg-SeH: *e.g.* the thiolate complexes $[(CuMes)_4(\mu-SAr)_2MgSAr)_2]$ $[Ar = C_6H_4(CHMeNMe_2), 2.375(4) Å]^{3b} [Mg(SC_6H_2Ph_3)_2]_2$ $[2.349(5) Å]_{,3a}$ and $Mg[S(C_6H_2Bu^i_3)]_2(Et_2O)_2$ [2.382(2), 2.392(2) Å]_{,3a} and the selenolate complexes $Mg[Se(C_6H_2-Bu^i_3)]_2(THF)_2$ [2.536(3), 2.539(3) Å]_{,3a} and [\eta^2-Bu^i_Si(CH_2P-Bu^i_3)]_2(THF)_2 [2.536(3), 2.539(3) Å]_{,3a} and [\eta^2-Bu^i_Si(CH_2P-Bu^i_S)]_2(THF)_2 [2.536(3), 2.539(3) Å]_{,4a} and [\eta^2-Bu^i_Si(CH_2P-Bu^i_S)]_2(THF)_2 [2.536(3)]_2(THF)_2(THF)_2 [2.536(3)]_2(THF)_ $Me_{2}_{3}Mg[SeSi(SiMe_{3})_{3}]_{2}$ [2.483(8), 2.500(8)].³

The monomeric nature of the hydrosulfido and hydroselenido derivatives $[Tp^{p-Tol}]MgSH$ and $[Tp^{p-Tol}]MgSeH$ provides a striking contrast with the structure of the related hydroxide derivative $\{[Tp^{Ar,Me}]Mg(\mu-OH)\}_2$ (Ar = $C_6H_4Bu^{L}-p)^8$ which exists as a hydroxide-bridged dimer in the solid state. Moreover, since the $[Tp^{Ar,Me}]$ ligand is more sterically demanding than the $[Tp^{p-Tol}]$ ligand, the distinction between the structures is even more interesting. The increased tendency for the –OH rather than –SH or –SeH ligands to bridge is presumably a reflection of the high oxophilicity of magnesium.

The mononuclear hydroselenido complex [Tp^{*p*-Tol}]MgSeH is readily converted to a dinuclear selenido bridged complex ${[Tp^{p-Tol}]Mg}_2Se$ upon reaction with 1 equiv. of ${[Tp^{p-Tol}]}-MgMe$ (Scheme 1). However, the selenido bridge in ${[Tp^{p-Tol}]}-Mg}_2Se$ is not inert and is readily cleaved upon reaction with H_2Se to regenerate ${[Tp^{p-Tol}]}MgSeH$ (Scheme 1).



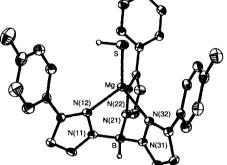


Fig. 1 ORTEP drawing of [Tpp-Tol]MgSH

Chem. Commun., 1996 1239

The molecular structure of $\{[Tp^{p-Tol}]Mg\}_2$ Se has also been determined by X-ray diffraction (Fig. 2).† Of most significance is the linear arrangement of the Mg-Se-Mg moiety [180.0°], which is in contrast to the bent geometry [139°] that is observed for the related zinc sulfido complex { $[Tp^{Ar',Me}]Zn$ }₂S (Ar' = $C_6H_4Pr^{i}$ -p).⁹ Although complexes with single selenido bridges are not common, structurally characterized examples fall into two classes that may be distinguished according to their M-Se-M bond angle, *i.e.* complexes with linear (ca. 180°) M-Se-M interactions, and those with bent M-Se-M interactions $(\leq 120^{\circ})$.‡ For example, $[(C_5Me_5)_2Sc]_2Se [173.7(1)^{\circ}]^{10}$ [171.09(6)°],¹¹ $[(C_5Me_5)_2Yb]_2Se$ $[(C_5Me_5)_2Sm]_2Se$ $[(dppe)(CO)_3V]_2Se$ [180.0°],¹³ [169.7(1)°].¹² $[(C_5Me_5) (CO)_2Cr]_2Se [178.25(3)^\circ],^{14} and {[Tp](CO)_2Mo}_2Se [180.0^{\circ15}]$ and 178.3(1)°]¹⁶ have M-Se-M bond angles close to 180°, $[(Me_3P)_2(CO)_3Re]_2Se$ [116.1(1)°],¹⁷ while [Ph₃Sn]₂Se $[103.4(1)^{\circ} \text{ and } 105.2(1)^{\circ}]^{18} \text{ and } [(Ph_3P)Au]_2Se [79.1(1)^{\circ}]^{19}$ have M-Se-M bond angles ≤120°. Linear M-Se-M interactions are typically rationalized in terms of π donation from Se to an electron-deficient metal centre;²⁰ for example, '16' = electron $[(dppe)(CO)_3V]_2Se^{13}$ is linear, while the closely related complex $[(Me_3P)_2(CO)_3Re]_2$ Se is bent $[116.1(1)^\circ]^{17}$ since it does not require π donation from Se to achieve an 18-electron configuration. The observation of a linear Mg-Se-Mg interaction in {[Tpp-Tol]Mg}2Se is, therefore, consistent with the existence of π interactions between Mg and Se; indeed, the Mg-Se bond lengths in ${[Tp^{p-Tol}]Mg}_2$ Se [2.404(3), 2.408(3) Å] are slightly shorter than that in [Tp^{p-Tol}]MgSeH and, in fact, are the shortest of all Mg-Se bond lengths listed in the Cambridge Structural Database. However, it must be recognized that the linearity of the Mg-Se-Mg moiety in {[Tp^{p-Tol}]Mg}₂Se may rather be a consequence of the steric interactions between the bulky [Tp^{p-Tol}] ligands attached to each magnesium centre.²¹

In summary, the tris(3-*p*-tolylpyrazolyl)hydroborato ligand has been used to prepare the first structurally characterized terminal hydrosulfido and hydroselenido derivatives of magnesium, [Tp^{*p*-Tol}]MgSH and [Tp^{*p*-Tol}]MgSeH. The presence of terminal –SH and –SeH moieties in these complexes provides an interesting and marked contrast with the hydroxide derivative {[Tp^{Ar,Me}]Mg(μ -OH)}₂ (Ar = C₆H₄Bu^t-*p*) in which the hydroxide ligand prefers to bridge two metal centres.

Acknowledgment is made to the National Science Foundation (Grant CHE 93-00398) and Kanagawa Academy of Science and Technology for support of this research. G. P. is the recipient of a Camille and Henry Dreyfus Teacher-Scholar

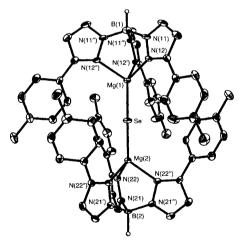


Fig. 2 ORTEP drawing of ${[Tp^{p-Tol}]Mg}_2Se$

Footnotes

[†] Atomic coordinates, bond lengths and angles, and thermal parameters have been deposited at the Cambridge Crystallographic Data Centre (CCDC). See Information for Authors, Issue No. 1. Any request to the CCDC for this material should quote the full literature citation and the reference number 182/62.

 \ddagger This classification is obviously not appropriate for complexes with M–Se– M interactions in which the two metal centres are linked *via* additional interactions.

References

- 1 For recent compilations of structurally characterized magnesium complexes, see: C. E. Holloway and M. Melnik, *J. Organomet. Chem.*, 1994, **465**, 1; C. W. Bock, A. Kaufman and J. P. Glusker, *Inorg. Chem.*, 1994, **33**, 419.
- 2 J. Arnold, Prog. Inorg. Chem., 1995, 43, 353.
- 3 For some recent structurally characterized examples see: (a) K. Ruhlandt-Senge, *Inorg. Chem.*, 1995, 34, 3499; (b) D. M. Knotter, W. J. J. Smeets, A. L. Spek and G. van Koten, *J. Am. Chem. Soc.*, 1990, 112, 5895; (c) D. E. Gindelberger and J. Arnold, *Inorg. Chem.*, 1994, 33, 6293; (d) D. E. Gindelberger and J. Arnold, *J. Am. Chem. Soc.*, 1992, 114, 6242.
- 4 (a) S. Trofimenko, Chem. Rev., 1993, 93, 943; (b) G. Parkin, Adv. Inorg. Chem., 1995, 42, 291; (c) N. Kitajima and W. B. Tolman, Prog. Inorg. Chem., 1995, 43, 419.
- 5 [Tp^{p-To1}]MgMe is prepared by the reaction of Me₂Mg with Tl[Tp^{p-To1}]^{5a} in a manner analogous to other [Tp^{RR}]MgR derivatives.^{5b} (a) G. Ferguson, M. C. Jennings, F. J. Lalor and C. Shanahan, Acta Crystallogr., Sect. C, 1991, 47, 2079; (b) R. Han and G. Parkin, Organometallics, 1991, 10, 1010.
- 6 Such a method has been used previously for the synthesis of related hydrosulfido complexes, e.g. [Tp^{But}]BeSH, [Tp^{But}]MgSH and [Tp^{But}]ZnSH. See G. Parkin, Adv. Inorg. Chem., 1995, **42**, 291.
- 7 For example, the Mg–SeH moiety is characterized by signals at $\delta 4.11$ (¹J_{SeH} = 30 Hz) and $\delta 486$ in the ¹H and ⁷⁷Se NMR spectra, respectively. Likewise, the Mg–SH moiety is characterized by a signal at $\delta 1.77$ in the ¹H NMR spectrum.
- 8 P. Ghosh and G. Parkin, Inorg. Chem., 1996, 35, 1429.
- 9 M. Ruf and H. Vahrenkamp, J. Chem. Soc., Dalton Trans., 1995, 1915.
- 10 W. E. Piers, D. J. Parks, L. R. MacGillivray and M. J. Zaworotko, Organometallics, 1994, 13, 4547.
- 11 D. J. Berg, C. J. Burns, R. A. Andersen and A. Zalkin, *Organometallics*, 1989, **8**, 1865.
- 12 W. J. Evans, G. W. Rabe, J. W. Ziller and R. J. Doedens, *Inorg. Chem.*, 1994, **33**, 2719.
- 13 N. Albrecht, P. Hübener, U. Behrens and E. Weiss, *Chem. Ber.*, 1985, **118**, 4059.
- 14 L. Y. Goh, C. Wei and E. Sinn, J. Chem. Soc., Chem. Commun., 1985, 462.
- 15 S. Lincoln, S.-L. Soong, S. A. Koch, M. Sato and J. H. Enemark, *Inorg. Chem.*, 1985, 24, 1355.
- 16 W. A. Herrmann, J. Rohrmann, H. Nöth, Ch. K. Nanila, I. Bernal and M. Draux, J. Organomet. Chem., 1985, 284, 189.
- 17 V. Küllmer, E. Röttinger and H. Vahrenkamp, Z. Naturforsch., Teil B, 1979, 34, 217.
- 18 B. Krebs and H.-J. Jacobsen, J.Organomet. Chem., 1979, 178, 301.
- 19 P. G. Jones and C. Thöne, Chem. Ber., 1991, 124, 2725.
- 20 For some theoretical studies on dinuclear bridging sulfido complexes, see: N. M. Kostic and R. F. Fenske, J. Organomet. Chem., 1982, 233, 337; C. Mealli and L. Sacconi, Inorg. Chem., 1982, 21, 2870.
- 21 For example, a steric argument rather than an electronic argument has been invoked to rationalize the linear geometry at tellurium for the bridging tellurido complex of scandium, [Me₂Si(C₅H₃Bu⁺)₂-Sc(PMe₃)]₂Te. See: W. E. Piers, G. Ferguson and J. F. Gallagher, *Inorg. Chem.*, 1994, **33**, 3784.

Received, 16th February 1996; Com. 6/01771C