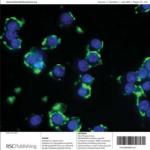
#### IN THIS ISSUE

ISSN 1742-206X CODEN MBOIBW 1(2) 101-184 (2005)

# Molecular BioSystems



#### Cover

See Jitakshi De, Ya-Ching Chang, Kausar N. Samli, Jonathan C. Schisler, Christopher B. Newgard, Stephen A. Johnston and Kathlynn C. Brown, page 149. Binding of a *Mycoplasma*-specific targeting peptide to a M. arginini contaminated mammalian cell culture as observed by immunofluorescent microscopy. Image reproduced by permission of Kathlynn Brown et al., from Mol. BioSyst., 2005, 1, 149.

### Molecular BioSystems



#### Inside cover

See Yoshinori Sato, Ken-ichiro Shibata, Hideo Kataoka, Shin-ichi Ogino, Fugetsu Bunshi, Atsuro Yokoyama, Kazachika Tamura, Tsukasa Akasaka, Motohiro Uo, Kenichi Motomiya, Balachandran Jeyadevan, Rikizo Hatakeyama, Fumio Watari and Kazuyuki Tohji, page 142. The dispersion of watersoluble hat-stacked carbon nanofibers (H-CNFs) was prepared, and H-CNFs induced human monocytic THP-1 cells to produce TNF- $\alpha$ , although the activity was much lower than that of microbial lipopeptide. Image reproduced by permission of Yoshinori Sato et al., from Mol. BioSyst., 2005, 2, 142.

#### **PROFILE**

107

#### Meet the Editorial Board

Molecular BioSystems profiles Editorial Board members Thomas Kodadek, Ruedi Aebersold, Patricia Bassereau, Hagan Bayley, Benjamin Cravatt, Christof Niemeyer, Kazunari Taira and Suzanne Walker.



#### HOT OFF THE PRESS

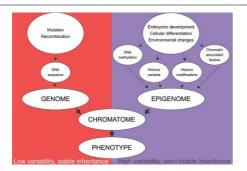
109

#### Hot off the Press

Topics highlighted in this month's *Hot off the Press* include the use of small molecules to alter cellular functions, using quantum dots to identify leukemia cells, and a quantitative proteomic strategy for investigating yeast pheromone signalling.



112



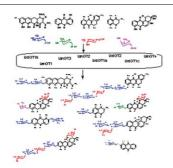
#### "Chromatomics" the analysis of the chromatome

Axel Imhof\* and Tiziana Bonaldi

Environmental changes can lead to heritable differences between individuals by changing the chromatome rather than the primary DNA sequence. Methods for the study of chromatics are discussed.

#### **REVIEWS**

117

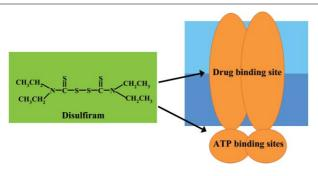


#### Glycosyltransferases involved in the biosynthesis of biologically active natural products that contain oligosaccharides

Andriy Luzhetskyy, Andreas Vente and Andreas Bechthold\*

The generation of novel glycosylated compounds by combinatorial biosynthesis is a well working technology. Using glycosyltransferases from the producers of urdamycin and landomycin the full potential of this approach has been demonstrated, more than 40 novel angucyclines have been produced.

127



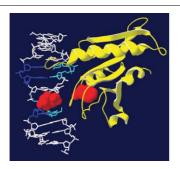
## Disulfiram, an old drug with new potential therapeutic uses for human cancers and fungal infections

Zuben E. Sauna, Suneet Shukla and Suresh V. Ambudkar\*

Disulfiram: a modulator with a duel mode of action for the reversal of multidrug resistance mediated by ABC drug transporters in human cancers and fungal infections.

#### **METHOD**

135



Identification of base-specific contacts in protein–DNA complexes by photocrosslinking and mass spectrometry: a case study using the restriction endonuclease SsoII

Vera Pingoud,\* Hildegard Geyer, Rudolf Geyer, Elena Kubareva, Janusz M. Bujnicki and Alfred Pingoud

5-Iodopyrimidine substituted oligodeoxyribonucleotides can be crosslinked to nucleic acid-binding proteins by irradiation with 325 nm light and the site of crosslinking can be accurately determined by mass spectrometry.

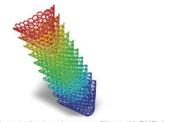
#### **COMMUNICATIONS**

142

Strict preparation and evaluation of water-soluble hatstacked carbon nanofibers for biomedical application and their high biocompatibility: influence of nanofiber-surface functional groups on cytotoxicity

Yoshinori Sato,\* Ken-ichiro Shibata, Hideo Kataoka, Shin-ichi Ogino, Fugetsu Bunshi, Atsuro Yokoyama, Kazuchika Tamura, Tsukasa Akasaka, Motohiro Uo, Kenichi Motomiya, Balachandran Jeyadevan, Rikizo Hatakeyama, Fumio Watari and Kazuyuki Tohji

Modification or coating of the surface H-CNF functional group was a significant cytotoxic factor that affected cell activation.



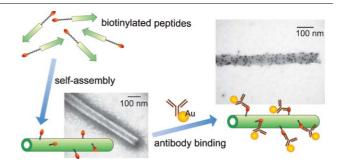


Hat-stacked carbon nanofibers (H-CNFs)

Construction of biotinylated peptide nanotubes for arranging proteins

Sachiko Matsumura, Shinobu Uemura and Hisakazu Mihara\*

Designed β-sheet peptides with a biotin group formed a tubular structure to which the anti-biotin antibodies specifically bound. The antibody binding was regulated by the difference in hydrophobic properties of the linkers between biotin and peptide.



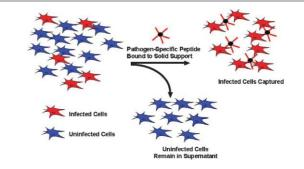
#### **PAPERS**

149

Isolation of a *Mycoplasma*-specific binding peptide from an unbiased phage-displayed peptide library

Jitakshi De, Ya-Ching Chang, Kausar N. Samli, Jonathan C. Schisler, Christopher B. Newgard, Stephen A. Johnston and Kathlynn C. Brown\*

The isolation of a peptide that is able to bind specifically to Mycoplasma arginini infected cells while avoiding binding to uninfected mammalian cells is described.

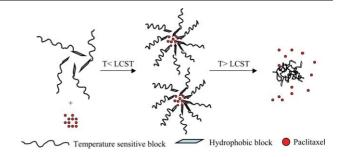


158

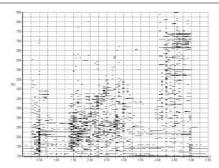
Thermally sensitive micelles self-assembled from poly(N-isopropylacrylamide-co-N,N-dimethylacrylamide)-b-poly(D,L-lactide-co-glycolide) for controlled delivery of paclitaxel

S. Q. Liu, Y. W. Tong and Y. Y. Yang\*

Micelles self-assembled from the temperature sensitive block copolymers were stable at temperatures below the LCST. But they deformed above the LCST, leading to accelerated paclitaxel release and greater cytotoxicity.



166

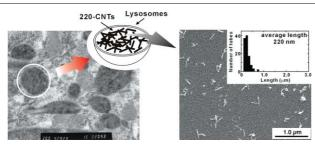


The metabonomics of aging and development in the rat: an investigation into the effect of age on the profile of endogenous metabolites in the urine of male rats using <sup>1</sup>H NMR and HPLC-TOF MS

R. E. Williams, E. M. Lenz, J. S. Lowden, M. Rantalainen and I. D. Wilson\*

Novel <sup>1</sup>H NMR and HPLC-MS-based metabonomic investigations of aging in rats are described. Profound changes in metabolite profiles obtained from 4 to 12 weeks were observed.

176



Influence of length on cytotoxicity of multi-walled carbon nanotubes against human acute monocytic leukemia cell line THP-1 *in vitro* and subcutaneous tissue of rats *in vivo* 

Yoshinori Sato,\* Atsuro Yokoyama, Ken-ichiro Shibata, Yuki Akimoto, Shin-ichi Ogino, Yoshinobu Nodasaka, Takao Kohgo, Kazuchika Tamura, Tsukasa Akasaka, Motohiro Uo, Kenichi Motomiya, Balachandran Jeyadevan, Mikio Ishiguro, Rikizo Hatakeyama, Fumio Watari and Kazuyuki Tohji

Stronger inflammation was caused by nanotubes of 825 nm length compared to those of 220 nm. Most 220 nm ones were in lysosomes. No necrosis or degeneration was observed.

#### **AUTHOR INDEX**

Akasaka, Tsukasa, 142, 176 Akimoto, Yuki, 176 Ambudkar, Suresh V., 127 Bechthold, Andreas, 117 Bonaldi, Tiziana, 112 Brown, Kathlynn C., 149 Bujnicki, Janusz M., 135 Bunshi, Fugetsu, 142 Chang, Ya-Ching, 149 De, Jitakshi, 149 Geyer, Hildegard, 135 Geyer, Rudolf, 135 Hatakeyama, Rikizo, 142, 176 Imhof, Axel, 112
Ishiguro, Mikio, 176
Jeyadevan, Balachandran, 142, 176
Johnston, Stephen A., 149
Kataoka, Hideo, 142
Kohgo, Takao, 176
Kubareva, Elena, 135
Lenz, E. M., 166
Liu, S. Q., 158
Lowden, J. S., 166
Luzhetskyy, Andriy, 117
Matsumura, Sachiko, 146

Mihara, Hisakazu, 146 Motomiya, Kenichi, 142, 176 Newgard, Christopher B., 149 Nodasaka, Yoshinobu, 176 Ogino, Shin-ichi, 142, 176 Pingoud, Alfred, 135 Pingoud, Vera, 135 Rantalainen, M., 166 Samli, Kausar N., 149 Sato, Yoshinori, 142, 176 Sauna, Zuben E., 127 Schisler, Jonathan C., 149 Shibata, Ken-ichiro, 142, 176 Shukla, Suneet, 127
Tamura, Kazuchika, 142, 176
Tohji, Kazuyuki, 142, 176
Tong, Y. W., 158
Uemura, Shinobu, 146
Uo, Motohiro, 142, 176
Vente, Andreas, 117
Watari, Fumio, 142, 176
Williams, R. E., 166
Wilson, I. D., 166
Yang, Y. Y., 158
Yokoyama, Atsuro, 142, 176

#### FREE E-MAIL ALERTS

Contents lists in advance of publication are available on the web *via* www.rsc.org/molecularbiosystems - or take advantage of our free e-mail alerting service (www.rsc.org/ej\_alert) to receive notification each time a new list becomes available.

\*Indicates the author for correspondence: see article for details.

Electronic supplementary information (ESI) is available *via* the online article (see http://www.rsc.org/esi for general information about ESI).

#### ADVANCE ARTICLES AND ELECTRONIC JOURNAL

Free site-wide access to Advance Articles and the electronic form of this journal is provided with a full-rate institutional subscription. See www.rsc.org/ejs for more information.