presented in Table III. Tables IV-VI gives the density, the kinematic viscosity, and the dynamic viscosity of the undersaturated ternary system sodium sulfate-water-methanol.

### Glossary

x	methanol concentration, kg of CH <sub>3</sub> OH/kg of (CH <sub>3</sub> OH + H <sub>2</sub> O)
Y	salt concentration, kg of Na <sub>2</sub> SO <sub>4</sub> /kg of (CH <sub>3</sub> OH +
	H <sub>2</sub> O)
ρ	density, kg/m <sup>3</sup>
ν	kinematic viscosity, m <sup>2</sup> /s
η	dynamic viscosity, kg/ms
, Q	temperature °C

temperature, °C ΰ

#### Literature Cited

- (1) Lozano, J. A. F. Ind. Eng. Chem. Process Des. Dev. 1976, 15, 445-9
- (2) Gee, E. A.; Cunningham, W. K.; Heindl, R. A. Ind. Eng. Chem. 1947, 39, 1178-88.
- Vener, R. E.; Thompson, A. R. Ind. Eng. Chem. 1950, 42, 464-7.
- Hoppe, H. Chem. Process. Eng. (London) Dec 1968, 49, 61–3. Fleischmann, W.; Mersmann, A. "Kristalilsation von Natriumsulfat durch Aussalzen", Poster presented on "Industrielle Kristalilsation und Kristalijsation. 2012 10. March 1990. (5) Kristalizüchtung", Basel, 17-19 March 1982, GVC VDI-Gesellschaft Verfahrenstechnik und Chemleingenieurwesen.
- Mikhail, S. Z. M.; Kimel, W. R. J. Chem. Eng. Data 1961, 6, 533-7.
   Landoldt-Börnstein, "Zahlenwerte und Funktionen, Neue Serie"; Springer-Verlag: West Berlin, 1977; Vol. IV/1a, pp 117-8.
   Timmermans, J. "The Physico-chemical Constants of Binary Systems
- in Concentrated Solutions"; Interscience: New York, 1954; pp 423-37
- (9) Landokt-Börnstein, "Zahlenwerte und Funktionen, Neue Serie"; Springer-Verlag: West Berlin, 1977; Vol. IV/16, pp 87-8.
  (10) Emons, H. H.; Röser, H. Z. Anorg. Alig. Chem. 1966, 246, 225-33.
- (11) Emons, H. H.; Röser, H. Z. Anorg. Allg. Chem. 1967, 353, 135-47.

Registry No. Na2SO4, 7757-82-6; CH3OH, 67-56-1.

Received for review September 9, 1983. Accepted March 19, 1984.

# Solubility of Carbon Dioxide, Hydrogen Sulfide, and Methane in Pure and Mixed Solvents<sup>T</sup>

# Florentino Murrieta-Guevara and Arturo Trejo Rodríguez\*

Instituto Mexicano del Petróleo, Subdirectión de I.B.P. — Tefetra, Eje Central Lázaro Cárdenas 152, 07730 México, D.F.

The solubility of carbon dioxide has been measured at 25 and 50 °C in N-methylpyrrolidone and propylene carbonate and in mixtures of these solvents individually with monoethanolamine and diethanolamine at two different concentrations. The solubility of hydrogen sulfide and methane was measured at 25 °C in N-methylpyrrolidone and in mixtures of this solvent with monoethanolamine also at two different concentrations. The solubility of methane was also determined at 25 °C in a mixture of N-methylpyrrolidone with diethanolamine.

## Introduction

The study of the solubility of gaseous solutes in solvents is of great interest from both theoretical and practical points of view. The efficient removal of acid gases (e.g., CO<sub>2</sub> and H<sub>2</sub>S) from industrial and natural gases is a continuous need. The design and operation of absorption and stripping equipment require reliable equilibrium data of the solubility of carbon dioxide, hydrogen sulfide, and light hydrocarbons in absorbing liquids, pure or mixed, as a function of temperature and concentration.

Aqueous alkanolamine solutions are used extensively for the removal of acid gases in gas mixtures. However, the present interest in energy conservation and pollution control has led to the search for more efficient and economical methods of removing acid gases. The use of physical solvents may offer some advantages (1) over the use of chemical solvents to remove CO<sub>2</sub>, H<sub>2</sub>S, and other sulfur compounds. There exist several absorption processes which use a physical solvent such as Rectisol (2), Purisol (2), Fluor Solvent (3, 4), Selexol (5), etc.

However, it is also possible to combine the advantages of using a chemical solvent and a physical solvent to remove acid gases with great efficiency at reduced operating costs as in the sulfinol process (6, 7). We report in this work solubility data for carbon dioxide, hydrogen sulfide, and methane in pure physical solvents and in mixtures of physical solvent with a chemical solvent as part of a study to evaluate mixtures of solvents which could be used as substitutes for the ones traditionally used in industry. The physical solvents considered here are N-methylpyrrolidone (NMP) and propylene carbonate (PC) whereas the chemical solvents are monoethanolamine (MEA) and diethanolamine (DEA).

#### **Experimental Section**

Materials. The pure samples of NMP, PC, MEA, and DEA are the same as those used in a study of liquid densities as a function of temperature (8) and their purity was always better than 99.5 mol %. The CO<sub>2</sub> was obtained from Infra S.A. with a reported purity of 99.7 mol %. The H<sub>2</sub>S and CH<sub>4</sub> were obtained from Matheson with a reported purity of 99.5 and 99.99 mol %, respectively.

Apparatus and Procedure. The measurements of solubility were carried out in a vapor-liquid equilibrium system with circulation of the vapor phase. Figure 1 is a schematic diagram of the experimental apparatus which consists essentially of equilibrium glass cell 1, magnetic pump 2, gas-storage cylinder 3, pressure gauge 4, pressure transducer 5, digital temperature indicator 6, and proportional temperature controller 7.

The 170-cm<sup>3</sup> equilibrium cell was made of Pyrex glass with an inlet gas tube ending in a fine fritted glass disk to disperse the gas bubbles into the bulk of the solvent. A magnetic Tefion-coated bar was used for continuous agitation of the liquid phase to ensure thermal equilibrium during measurements. Additionally a magnetic pump was used to circulate the vapor phase from the top of the cell into the liquid through the fritted glass disk. The equilibrium cell, the magnetic pump, and the gas-storage cylinder were placed in an air bath controlled within ±0.1 °C by a proportional controller using a thermistor for air

<sup>&</sup>lt;sup>†</sup> Presented at the Meeting of the IUPAC, London, England, Sept 1982.

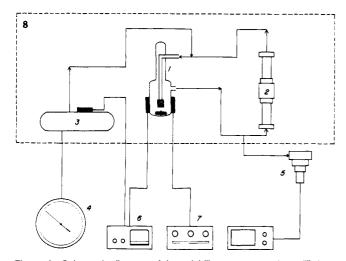


Figure 1. Schematic diagram of the solubility apparatus: 1, equilibrium cell; 2, magnetic pump; 3, gas-storage cylinder; 4, pressure gauge; 5, pressure transducer; 6, digital temperature indicator; 7, proportional temperature controller; 8, air bath.

Table I. Comparison of Henry's Law Constants for  $CO_2$  and  $H_2S$ 

······································		$H_{1,2}/a$	tm	
gas	solv	t/°C	this work	lit.ª
CO <sub>2</sub>	NMP	25	68.5	66.0
-		50	100.2	98.7
$CO_2$	PC	25	78.8	82.8
-		50	116.7	123.1
$H_2S$	NMP	25	7.4	7.5

<sup>a</sup> Reference 9.

as sensor. The measurements of temperature were carried out with surface thermistors on the equilibrium cell and gas cylinder with a digital thermometer calibrated periodically against a H-P quartz thermometer. The equilibrium pressure in the cell was measured with a calibrated stainless steel pressure transducer used in the absolute fashion whereas the pressure in the gas cylinder was measured with a Bourdon tube gauge, both with an accuracy of  $\pm 0.1\%$  in the pressure range used here.

The amount of solvent, pure or mixed, charged to the cell at the beginning of a run was determined by weight in an analytical balance. Degassing was carried out in situ by freezing-evacuating-thawing cycles. A known amount of the solute was added to the cell after this had reached thermal equilibrium and the magnetic pump started to circulate the vapor phase. The equilibrium was achieved in approximately 30 min once the pressure in the equilibrium cell remained constant. For each solute-solvent system at a given constant temperature six different equilibrium points were determined in the range 0.2-2.0 atm.

### **Results and Discussion**

As a check on the experimental technique the solubility of  $CO_2$  in NMP and PC was determined at 25 and 50 °C; also the solubility of  $H_2S$  in NMP was determined at 25 °C. We believe that the present results are no more than 5% inaccurate; a comparison with recent values from the literature (9, 10) affords a measure of our accuracy. Table I shows this comparison for the Henry's law constants of the systems mentioned above.

Experimental data for the solubility of  $CQ_2$  in mixtures of NMP with MEA and DEA were obtained at 25 and 50 °C at partial pressures of  $CO_2$  from 0.2 to 2.0 atm. The concentration of the chemical solvent (i.e., MEA or DEA) was 5.1 and 14.3 wt %. These results are given in Table II and plotted in figures

Table II. Experimental Data for the Solubility of CO<sub>2</sub> in Pure and Mixed Solvents

re and Mixe	d Solvents		
	$P_{\rm CO_2}/\rm atm$	$X_{\rm CO_2}$	$P_{\rm CO_2}/\rm atm$
	, 25 °C		5.1 wt %
0.003	0.226	MEA	, 50 °C
0.006	0.410	0.041	0.179
0.010	0.675	0.050	0.439
0.014	0.979	0.056	0.701
0.019	1.276	0.061	1.042
0.023	1.557	0.065	1.360
0.026	1.788	0.069	1.662
0.030	2.018	0.071	1.909
	5.1 wt % , 25 °C		14.3 wt % ., 50 °C
0.052	0.182	0.095	0.158
0.060	0.446	0.108	0.443
0.066	0.720	0.114	0.694
0.070	0.977	0.119	0.977
0.075	1.295	0.123	1.337
0.079	1.588	0.127	1.634
0.083	1.844	0.130	1.894
	14.3 wt %		5.1 wt %
	, 25 °C		, 50 °C
0.113	0.254	0.009	0.221
0.121	0.453	0.016	0.495
0.127	0.691	0.023	0.835 1.196
$0.132 \\ 0.137$	$0.984 \\ 1.332$	0.028 0.033	1.523
0.137	1.675	0.038	1.896
	5.1 wt %		14.3 wt %
	25 °C		, 50 °C
0.023	0.220	0.026	0.188
0.030	0.471	0.039	0.412
0.035	0.693	0.048	0.663
0.042	1.005	0.054	0.933
0.047	1.315	0.061	1.273
0.053	1.655	0.066	1.629
0.058	1.952	0.070	1.893
	14.3 wt %		25 °C
	, 25 °C	0.002	0.200
0.057	0.189	$0.005 \\ 0.008$	0.403
$0.067 \\ 0.075$	$0.412 \\ 0.727$	0.008	0.663 0.927
0.082	1.038	0.012	1.279
0.082	1.360	0.019	1.509
0.092	1.649	0.024	1.911
0.096	1.922	PC +	5.1 wt %
NMP	, 50 °C	MEA	, 25 °C
0.002	0.252	0.004	0.211
0.005	0.465	0.007	0.449
0.007	0.722	0.010	0.697
0.010	0.979	0.013	0.934
0.013	1.323	0.016	1.248
0.017	1.620	0.020	1.559
0.019	1. <del>9</del> 05	0.024	1.864
			.4.3 wt % ., 25 °C
		0.005	0.211
		0.007	0.433
		0.010	0.720
		0.012	0.974
		0.015	1.275
		0.017	1.539
		0.020	1.908

2 and 3 as the partial pressure of  $CO_2$  against its mole fraction in the liquid phase. Figure 2 also includes data from ref 9 for  $CO_2$  in NMP with 5 wt % MEA.

The above results show that at constant temperature the solubility of  $CO_2$  increases as the concentration of the chemical solvent increases. For a given concentration of the chemical solvent the solubility of  $CO_2$  decreases as the temperature increases. Overall, the solubility of  $CO_2$  is greater in mixtures of NMP with MEA than in mixtures of NMP with DEA at the tem-

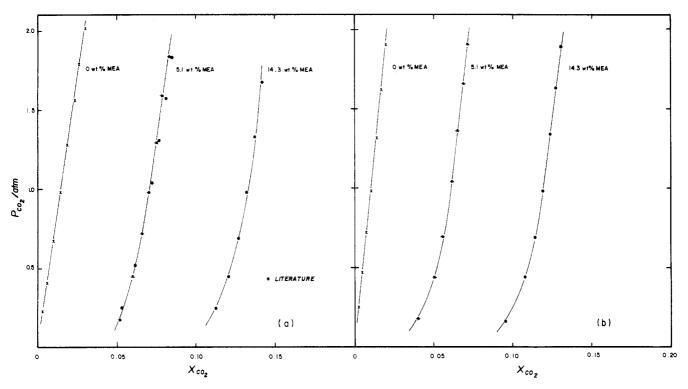


Figure 2. Solubility of CO<sub>2</sub> in mixtures of NMP with MEA: (a) at 25 °C; (b) at 50 °C.

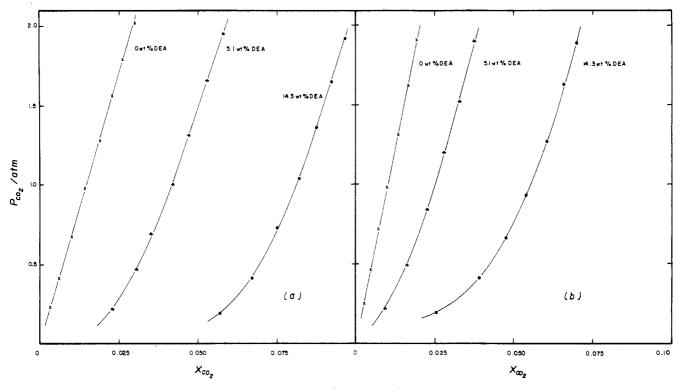


Figure 3. Solubility of CO<sub>2</sub> in mixtures of NMP with DEA: (a) at 25 °C; (b) at 50 °C.

peratures and concentrations studied here. The result that the mixtures with MEA are more efficient in solubilizing  $CO_2$  is somewhat unsurprising since MEA is the most commonly used alkanolamine in aqueous solutions in separation processes due to its high reactivity with acid gases.

In order to investigate whether the combination of MEA with some other physical solvent would increase its reactivity we determined the solubility of  $GP_2$  in mixtures of PC with 5.1 and 14.3 wt % MEA at 25 °C. These results are included in Table

II and shown in Figure 4. The change in concentration of MEA from 5.1 to 14.3 wt % seems to have a negligible effect on the solubility of CO<sub>2</sub>. Furthermore, the presence of PC does not increase the solubility of CO<sub>2</sub> as compared with the results corresponding to the mixtures of NMP with MEA.

The solubility of  $H_2S$  in mixtures of NMP with 5.1 and 14.3 wt % MEA was determined at 25 °C to establish any possible selectivity of these mixtures for either CO<sub>2</sub> or  $H_2S$ . The experimental data are given in Table III and also shown in Figure

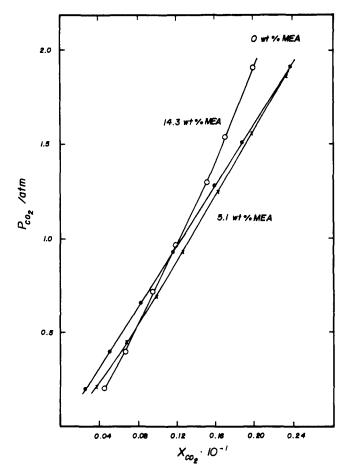


Figure 4. Solubility of CO2 in mixtures of PC with MEA at 25 °C.

Table III. Experimental Data for the Solubility of  $H_2S$  in Pure and Mixed Solvents at 25 °C

X <sub>H28</sub>	$P_{\rm H_28}/{\rm atm}$	
N	MP	
0.034	0.207	
0.057	0.395	
0.087	0.638	
0.119	0.911	
0.150	1.191	
0.192	1.619	
<b>NMP + 5.</b> 2	l wt % MEA	
0.089	0.199	
0.129	0.377	
0.167	0.661	
0.208	1.052	
0.237	1.387	
0.264	1.735	
NMP + 14.	3 wt % MEA	
0.080	0.134	
0.147	0.308	
0.207	0.619	
0.252	1.108	
0.274	1.439	
0.285	1.586	

5. The solubility of  $H_2S$  in mixtures of NMP with MEA, at a given temperature, is greater than the solubility of  $CO_2$  in the same mixtures.

Since CH<sub>4</sub> is the main component of natural gas, it is necessary to know its solubility in mixtures that may be used for the removal of acid gases. We determined the solubility of CH<sub>4</sub> in pure NMP and in mixtures of this physical solvents with 5.1 and 14.3 wt % MEA and 14.3 wt % DEA at 25 °C. The results are given in Table IV and shown in Figure 6. The solubility of

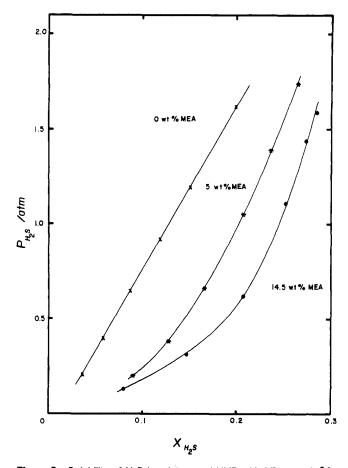


Figure 5. Solubility of H<sub>2</sub>S in mixtures of NMP with MEA at 25 °C.

Table IV. Experimental Data for the Solubility of  $CH_4$  in Pure and Mixed Solvents at 25 °C

\_

X <sub>CH4</sub>	P <sub>CH4</sub> /atm				
NMP					
0.0006	0.269				
0.0010	0.469				
0.001 <sub>8</sub>	0.687				
0.0017	0.937				
0.0020	1.213				
0.0024	1.578				
0.0027	1.942				
NMP + $5.1 \text{ wt}$	% MEA				
0.0007	0.258				
0.0014	0.466				
0.0021	0.686				
0.002 <sub>6</sub>	0.937				
0.0033	1.247				
0.0040	1.594				
0.004 <sub>6</sub>	1.938				
NMP + 14.3 wt	% MEA				
0.0008	0.274				
0.0013	0.486				
0.0017	0.702				
0.0022	0.948				
0.0024	1.158				
0.003 <sub>0</sub>	1.468				
0.0033	1.694				
0.0034	1.946				
NMP + 14.3 wt					
0.000 <sub>6</sub>	0.270				
0.001 <sub>0</sub>	0.468				
0.0014	0.721				
0.0017	0.937				
0.0022	1.238				
0.0028	1.582				
0.0032	1.955				

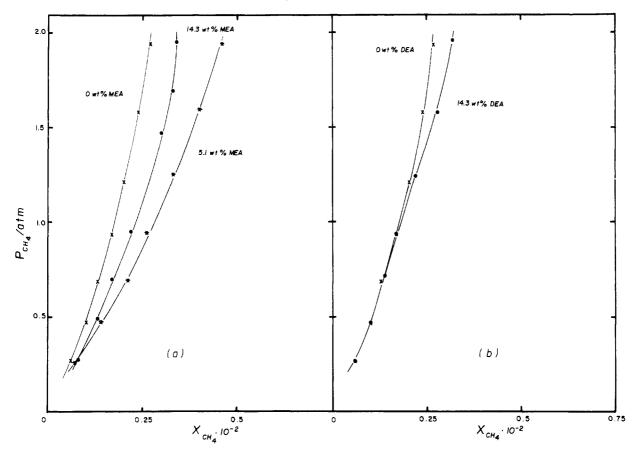


Figure 6. Solubility of CH<sub>4</sub> at 25 °C: (a) mixtures of NMP with MEA; (b) mixtures of NMP with DEA.

CH<sub>4</sub> is comparatively low in the mixtures of NMP with MEA; furthermore, as the concentration of MEA increases, the solubility of CH4 decreases, which is highly favorable since the solubility of both CO2 and H2S varies in the opposite way. Thus, the mixtures of NMP with MEA present good efficiency to remove acid gases and at the same time low selectivity for CH4.

Although the experimental data reported in this work are limited, it is possible to conclude that mixtures composed of a physical and a chemical solvent may be an excellent alternative to the aqueous solutions of alkanolamines for the removal of acid gases from gas streams. In particular the mixtures of NMP with MEA may prove to be rather appropriate.

Registry No. CO2, 124-38-9; CH4, 74-82-8; H2S, 7783-06-4; NMP, 872-50-4; MEA, 141-43-5; DEA, 111-42-2; PC, 108-32-7.

#### Literature Cited

- Ranke, G. *Chem. Econ. Eng. Rev.* **1973**, *4*, 25.
   Hochgesand, G. *Ind. Eng. Chem.* **1970**, *62*, 37.
   Kohl, A. L.; Buckingham, P.A. Pet. Refiner **1960**, *39*, 193.

- Buckingham, P. A. *Hydrocarbon Process*, **1964**, *43*, 113. Sweeney, J. L.; Brooks, G. E. "Proceedings of the 20th Gas Condition-(5) ing Conference, University of Oklahoma, Norman, OK, 1970"; paper
- (6) Deal, C. H.; Dunn, C. L.; Hill, E. J.; Papadopoulous, M. N.; Zarker, K. E. Proceedings of the 6th World Petroleum Congress, Section IV, Frankfurt, 1963"
- Dunn, C. L.; Freitas, E. R.; Goodenbour, J. W.; Henderson, H. T.; Papadopoulous, M. N. *Hydrocarbon Process*. **1964**, *43*, 150.
   Murrieta-Guevara, F.; Trejo-Rodríguez, A. J. Chem. Eng. Data **1984**,
- 29.204
- (9) Rivas, O. R.; Prausnitz, J. M. AIChE J. 1979, 25, 975.
- (10)Rivas, O. R. Ph.D. Dissertation, University of California, Berkeley, CA, 1978.

Received for review September 6, 1983. Revised manuscript received March 7, 1984. Accepted April 7, 1984.

# Molar Volumes of Binary Solutions of Nitrobenzene in Halogenated and Nonhalogenated Solvents

Marcia Tapper, Carolyn S. Birnbaum, R. Wakslak, and Voltech Fried\*

Department of Chemistry of the City University of New York, Brooklyn College, Brooklyn, New York 11210

The molar volume as a function of composition is measured at 25.00  $\pm$  0.01 °C for the following systems: toluene,  $\alpha$ ,  $\alpha$ ,  $\alpha$ -trichlorotoluene,  $\alpha$ ,  $\alpha$ ,  $\alpha$ -triffuorotoluene, cumene, tert-butyibenzene, ethanol, 2,2,2-trichloroethanol, 2,2,2-trifluoroethanoi, acetic acid, trifluoroacetic acid, acetic anhydride, and trifluoroacetic anhydride with nitrobenzene as the second component. Preliminary study shows no obvious correlation between V<sup>E</sup> and the molecular structure of the various solution constituents.

#### Introduction

The work presented here is a continuation of our effort to establish a data bank for volumetric behavior of liquid solutions. The data will be employed in deriving and testing semiempirical methods for predicting the volumetric behavior of liquid solutions from the volumetric behavior of the pure solution constituents. In the absence of rigorous thermodynamic methods, such semiempirical approaches are of great importance in predicting the volumetric behavior of liquid solutions. Such theories are