# Phase Behavior of Binary and Ternary Systems Involving Carbon Dioxide, Propane, and Glycidyl Methacrylate at High Pressure

Elton Franceschi,<sup>†</sup> Marcos H. Kunita,<sup>‡</sup> Adley F. Rubira,<sup>‡</sup> Edvani Curti Muniz,<sup>‡</sup> Marcos L. Corazza,<sup>†</sup> J. Vladimir Oliveira,<sup>†</sup> and Cláudio Dariva<sup>\*,†</sup>

Department of Food Engineering, URI-Campus de Erechim, Avenue Sete de Setembro, 1621 Erechim, RS 99700-000, Brazil, and Department of Chemistry, Universidade Estadual de Maringá, Avenue Colombo 5790, 87020-900 Maringá, PR, Brazil

This work reports experimental phase equilibrium data of binary and ternary systems involving carbon dioxide, propane, and glycidyl methacrylate (GMA). Phase equilibrium experimental data were obtained according to the static synthetic method using a variable volume view cell. The experiments covered the temperature range of (303 to 343) K, pressures up to 13 MPa, at several overall compositions. The experimental data were modeled with the Peng–Robinson equation of state (PR-EoS) with the conventional quadratic mixing rules. The EoS interaction parameters were fitted from binary systems and then used to predict the phase behavior of the ternary system. The results showed that, in the experimental range investigated, only vapor–liquid transitions were found and that the PR-EoS was capable of satisfactorily representing the experimental data.

### Introduction

Supercritical fluid (SCF) technology has made tremendous advances in the past decade in terms of commercial applications and fundamental understanding of solution behavior<sup>1</sup> and has received great attention in the application and development of new processes and products.<sup>2,3</sup> Some of these applications are the use of SCFs as a solvent in chemical reactions,<sup>4–7</sup> polymer processing,<sup>8–10</sup> and environmental applications.<sup>3,11</sup> Studies have shown that carbon dioxide as a solvent can offer a "green" alternative for carrying out many types of chemistry often with significant process improvements in selectivity, conversion, or reaction rates.<sup>1</sup>

The supercritical CO<sub>2</sub> can be used as a way to obtain functionalized polymeric materials. The advantage of the modification using supercritical CO<sub>2</sub> process is the absence of toxic solvents and the possibility of CO<sub>2</sub> recycling. Because its tunable properties are highly attractive allowing reducing diffusion limitations in reaction systems and to reach a homogeneous distribution of active compounds in various porous matrixes, supercritical CO<sub>2</sub> will be widely used as a reaction medium.<sup>12</sup> Besides the common advantages of using supercritical CO<sub>2</sub> as a solvent medium, it is worth mentioning the ability of controlling the degree of grafting onto the polymeric matrix with a dry method or without an extrusion process.<sup>13</sup>

In polymer processing, the use of  $CO_2$  as the solvent and swelling agent on the graft of monomers such as methyl methacrylate (MMA) and glycidyl methacrylate (GMA) onto the polymeric materials has been extensively described in the literature.<sup>10,14–17</sup> Glycidyl methacrylate is a desirable chemically reactive species, because its epoxy group could be converted into different kinds of functionalities through a ring-opening reaction by modifying polymeric materials, being important for various applications such as the dye ability of textiles, the improvement of adhesion for package industry, and the elaboration of membranes with specific properties.<sup>14,18</sup>

The knowledge of phase behavior of the reactional mixture places a crucial role in the selection of proper working conditions. Some works can be found in the literature regarding the phase behavior of some methylacrylates and acrylates in carbon dioxide, such as hexyl acrylate and hexyl methacrylate,<sup>19</sup> methyl methacrylate and acrylate,<sup>20-23</sup> and ethyl acrylate.<sup>23</sup> Despite the fact that the use of supercritical carbon dioxide for glycidyl methacrylate monomer processing has already been reported in the literature,<sup>14,15,18</sup> to our knowledge, phase behavior for this system has not been published yet. It should also be mentioned that, despite the benefits of supercritical carbon dioxide for polymer processing, the need for elevated pressure continues to be a challenge associated with its industrial utilization. A possible approach that potentially offers reducing operating pressures is polymerization in a liquid medium expanded with dense carbon dioxide. Over the last years, the use of compressed gases, like propane, as solvent or cosolvent has been employed in order to improve the solubility of a variety of solutes in carbon dioxide.24-27

In this context, the main objective of this work is to present new phase equilibrium experimental data of glycidyl methacrylate in compressed carbon dioxide and propane. Additionally, a ternary system composed of glycidyl methacrylatyte, carbon dioxide, and propane was also investigated. The phase equilibrium data were modeled with the Peng–Robinson equation of state (PR-EoS) with classical quadratic mixing rules.

## **Experimental Section and Modeling**

*Materials.* Carbon dioxide (99.9 % purity in liquid phase, molar basis) and propane (99.5 % purity, molar basis) were purchased from White Martins S.A. Glycidyl methacrylate (GMA) (97 % purity, molar basis, Aldrich) was used without further purification. The critical properties ( $T_c$  and  $P_c$ ) and acentric factor ( $\omega$ ) of pure compounds are presented in Table 1. When experimental values were not available in the literature,<sup>28</sup> they were predicted by the Marrero-Gani<sup>29</sup> ( $T_c$  and  $P_c$ ) and Constantinou-Gani<sup>30</sup> ( $\omega$ ) group contribution methods.

<sup>\*</sup> Corresponding author. Tel: +55-54-35209000. Fax: +55-54-35209090. E-mail: cdariva@uricer.edu.br.

<sup>&</sup>lt;sup>†</sup> URI–Campus de Erechim.

<sup>&</sup>lt;sup>‡</sup> Universidade Estadual de Maringá.

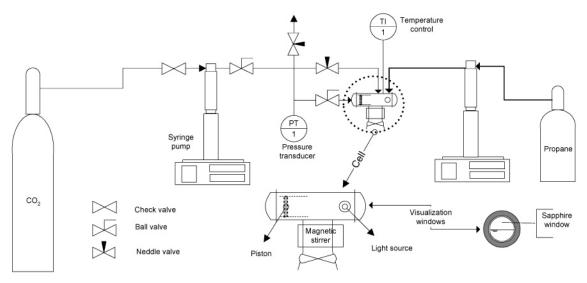


Figure 1. Schematic diagram of the experimental apparatus.

 Table 1. Critical Properties and Acentric Factor of Pure Carbon

 Dioxide, Propane, and Glycidyl Methacrylate

compound	MM g/gmol	<u> </u>	$\frac{P_{\rm c}}{\rm MPa}$	ω
CO <sub>2</sub> <sup><i>a</i></sup>	44.01	304.21	7.383	0.2236
propane <sup><i>a</i></sup>	44.09	369.80	4.250	0.153
GMA <sup><i>b</i></sup>	142.00	644.13	3.299	0.2534

<sup>*a*</sup> From literature<sup>28</sup> <sup>*b*</sup> Estimated by the Marrero–Gani<sup>29</sup> and Constantinou–Gani<sup>30</sup> group contribution methods.

Apparatus and Experimental Procedure. Phase equilibrium experiments were measured employing the static synthetic method in a high-pressure variable-volume view cell. The experimental apparatus and procedure have been used in a variety of studies;<sup>27,31–34</sup> hence, only a brief description is given. A schematic diagram of the apparatus is presented in Figure 1, which consists basically of a view cell with two sapphire windows for visual observations, an absolute pressure transducer (Smar, LD 301) with an accuracy of 0.012 MPa, a portable programmer (Smar, HT 201) for the pressure data acquisition, and two syringe pumps (ISCO 260D). The equilibrium cell has a maximum internal volume of 25 cm<sup>3</sup> and contains a movable piston, which permits the pressure control inside the cell. Phase transitions were recorded visually as bubble or dew points by varying the pressure behind the piston using CO<sub>2</sub> as the pressurizing fluid. The cell was equipped with a thermostatic bath and a proportional-integral-derivative controller (NOVUS, N480 model). The temperature in the cell was measured with an indicator (NOVUS, N1500 model) connected to a thermocouple (Fe-Co, with a precision of 0.5 K), which was in direct contact with the fluid mixture inside the cell body.

Depending on the desired overall composition, an amount of solute was weighed on a high-precision scale balance (Ohaus Analytical Standard with 0.0001 g accuracy) and loaded into the cell. Then the cell and all lines were flushed with low-pressure  $CO_2$  to remove residual air. Afterward, the solvents ( $CO_2$  or propane in the case of binary systems, and both for the ternary system with a molar ratio of 1:1) were pumped into the cell in order to reach the pre-established overall composition. The amount of solvent charged was monitored by the change in the volume of the transfer vessel of the pump. Then, the cell content was kept at continuous agitation with the help of a magnetic stirrer and a Teflon-coated stirring bar. After the desired temperature was reached, the cell pressure was increased

by applying pressure on the back of the piston until the observation of a single phase. At this point, the system was allowed to stabilize at least 30 min, and the cell pressure was decreased slowly (typically 0.1 to 0.3 MPa•min<sup>-1</sup>) until incipient formation of a new phase. The equilibrium pressure was then recorded, after repetition of the experimental procedure at least four times. After completion of the measurement at a given temperature, the cell temperature was repeated.

Through replicate measurements and the experience with the present apparatus, the uncertainty in pressure values is ascertained to be lower than 0.050 MPa. With regard to system composition, the mass of carbon dioxide and/or propane was carefully accounted for by the volume decay in the syringe pump. The syringe pump cylinder is a jacketed vessel that was coupled to an ultra thermostatic bath. The temperature uncertainty in the syringe pump vessel is lower than 0.5 K. To feed the solvent in the cell, the syringe pump was set to a determined pressure (15 MPa for both solvents) and temperature of 280.0 K and was maintained at this condition for at least 1 h for system stabilization. This condition was selected because experimental density values are available in the literature for CO2.35 For propane however density was calculated by the HBT equation.<sup>28</sup> When two solvents were present, they were independently fed into the cell by two syringe pumps, as schematically presented in Figure 1. The volume uncertainty in the syringe pump records is estimated to be lower than 0.005 cm<sup>3</sup>, permitting us to estimate the uncertainty in molar fraction of about 0.005.

**Modeling.** The vapor—liquid equilibrium (VLE) experimental data were modeled with the PR-EoS with the classic quadratic mixing rules (two adjustable parameters:  $k_{ij}$  and  $l_{ij}$ ).<sup>36</sup> The binary interaction parameters for the systems CO<sub>2</sub> + GMA and propane + GMA were estimated through the maximum likelihood method coupled to a bubble- or dew-point algorithm for calculation of VLE according to the Asselineau formulation<sup>37,38</sup> using a global temperature fitting procedure. To minimize the maximum likelihood objective function, it was employed the simulated annealing stochastic algorithm.<sup>39,40</sup> The parameters for the system CO<sub>2</sub> + propane were obtained by fitting<sup>41</sup> the experimental data reported in the literature.<sup>42,43</sup> The binary interaction parameters for all systems investigated in this work are presented in Table 2.

 Table 2. Peng-Robinson EoS Binary Interaction Parameters

 Estimated Using a Global Temperature Fitting Procedure

system	$k_{ij}$	$l_{ij}$
$CO_2 + GMA$	0.0798	0.0210
$CO_2 + propane^{41}$	0.1676	0.0751
propane + GMA	0.1527	-0.0363

Table 3. Vapor-Liquid Phase Transition Results for the System  $CO_2(1) + GMA(2)$  of Mole Fraction x

	pressure $\pm \sigma$ /MPa				
$x_1$	T = 303  K	T = 313  K	T = 323  K	T = 333  K	T = 343  K
0.262	$2.02\pm0.01$	$2.31\pm0.01$	$2.61\pm0.01$	$2.93\pm0.03$	$3.26\pm0.04$
0.519	$4.11\pm0.03$	$4.81\pm0.02$	$5.54\pm0.01$	$6.38\pm0.01$	$7.24\pm0.01$
0.609	$4.66\pm0.01$	$5.58\pm0.01$	$6.58\pm0.01$	$7.63\pm0.02$	$8.73\pm0.03$
0.764	$5.73\pm0.01$	$6.94\pm0.04$	$8.30\pm0.01$	$9.71\pm0.01$	$11.24\pm0.01$
0.882	$6.33\pm0.02$	$7.75\pm0.01$	$9.36\pm0.01$	$11.09\pm0.01$	$12.90\pm0.01$
0.948	$6.46\pm0.01$	$7.99\pm0.03$	$9.67\pm0.04$	$11.43\pm0.04$	$13.10\pm0.01$
0.984	$6.74\pm0.01$	$8.25\pm0.01$	$9.65^{a} \pm 0.01$	$11.17^{a} \pm 0.04$	$12.51^{a} \pm 0.05$

<sup>a</sup> Dew points; all others are bubble points.

For the ternary system modeling, only binary information was taken into account. To carry out the predictions, the following main equations were considered:

$$N^{\rm L}x_i + N^{\rm V}y_i - z_i = 0; \quad i = 1, 2, ..., nc$$
(1)

$$y_i \hat{\phi}_i^{\rm V} - x_i \hat{\phi}_i^{\rm L} = 0; \quad i = 1, 2, ..., n_{\rm c}$$
 (2)

$$\sum_{i=1}^{n_{\rm c}} x_i - \sum_{i=1}^{n_{\rm c}} y_i = 0 \tag{3}$$

$$N^{\rm L} + N^{\rm V} - 1 = 0 \tag{4}$$

where  $N^{L}$  and  $N^{V}$  are the mole numbers of the liquid and vapor phases, respectively;  $x_i$  and  $y_i$  are the molar fractions of component *i* in the liquid and vapor phases, respectively;  $\hat{\phi}_i^{V}$ and  $\hat{\phi}_i^{L}$  are the fugacity coefficients of component *i* in the vapor and liquid phases, respectively; and  $n_c$  denotes the number of components. The following constraints must be considered:

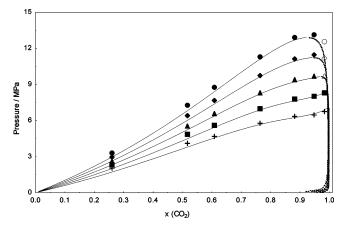
$$\sum_{i=1}^{n_{\rm c}} x_i = 1 \quad \text{and} \quad \sum_{i=1}^{n_{\rm c}} y_i = 1 \tag{5}$$

The fugacity coefficients of the vapor and liquid phases were evaluated from the PR-EoS.<sup>36</sup> The equation system (eqs 1-4) was solved applying the Broyden method.<sup>39</sup>

#### **Results and Discussion**

In all tables reporting phase equilibrium experimental data, pressure values are in fact average values of at least four replicate measurements, and the experimental error of each condition is represented by the standard deviation of the replicates. The experimental compositions are expressed as the molar fraction of the lightest component in the liquid or vapor phases for bubble point (BP) or dew point (DP) phase transitions, respectively. A bubble point phase transition is characterized by the appearance of small bubbles appearing in the liquid bulk phase, whereas in a DP transition small drops are formed in the light phase.

Table 3 presents the experimental data obtained for the system  $CO_2$  (1) + GMA (2). For this system, vapor-liquid phase transitions where observed for all temperatures (303 to 343 K) and compositions investigated. Bubble or dew points were observed depending on the mixture composition.



**Figure 2.** P-x-y equilibrium diagram for CO<sub>2</sub> + GMA system. Experimental data and calculated values from the PR-EoS: +, BP at 303 K;  $\blacksquare$ , BP at 313 K;  $\blacktriangle$ , BP at 323 K;  $\triangle$ , DP at 323K;  $\diamondsuit$ , BP at 333 K;  $\diamond$ , DP at 333 K;  $\diamondsuit$ , BP at 343 K;  $\bigcirc$ , DP at 343 K; lines, PR-EOS.

Table 4. Vapor-Liquid Phase Transition Results for the System Propane (1) + GMA (2) of Mole Fraction x

		pressure $\pm \sigma$ /MPa				
$x_1$	T = 313  K	T = 323  K	T = 333  K	T = 343  K		
0.764 0.829 0.883 0.928 0.980	$\begin{array}{c} 1.32 \pm 0.02 \\ 1.36 \pm 0.01 \\ 1.28 \pm 0.02 \\ 1.27 \pm 0.03 \\ 1.32 \pm 0.02 \end{array}$	$\begin{array}{c} 1.59 \pm 0.01 \\ 1.67 \pm 0.01 \\ 1.59 \pm 0.03 \\ 1.57 \pm 0.02 \\ 1.63 \pm 0.02 \end{array}$	$\begin{array}{c} 1.92 \pm 0.04 \\ 1.99 \pm 0.01 \\ 1.92 \pm 0.01 \\ 1.91 \pm 0.03 \\ 1.97 \pm 0.02 \end{array}$	$\begin{array}{c} 2.25 \pm 0.01 \\ 2.34 \pm 0.01 \\ 2.26 \pm 0.02 \\ 2.29 \pm 0.02 \\ 2.38 \pm 0.02 \end{array}$		

Figure 2 presents the experimental data along with the correlation from the PR-EoS for the system  $CO_2 + GMA$ . One can observe from this figure a good agreement between the experimental and correlation results, indicating that the global temperature fitting procedure was adequate for obtaining the EoS binary interaction parameters. Lora and McHugh<sup>20</sup> reported equilibrium data for  $CO_2$  + methyl methacrylate (MMA) system at 313, 353, and 378 K, presenting a similar behavior to the system investigated in this work. The authors also employed the PR-EoS to model the experimental data with satisfactory results.

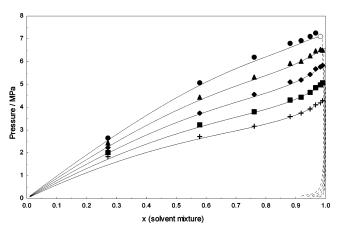
According to Stradi et al.,<sup>44</sup> the main objective of performing binary system measurements is to provide information that would allow the prediction of phase behavior of multicomponent systems. In this sense, some experimental data points of the system propane + GMA were measured in order to estimate the related PR-EoS binary interaction parameters. Table 4 presents such experimental results, where it can be noticed that only bubble points were observed. It should also be noted from this table that the pressure transitions is quite invariant with propane composition in the experimental range investigated, with pressure transition values close to the vapor pressure of pure propane.

Table 5 presents the experimental data obtained for the ternary system  $CO_2$  + propane + GMA. As depicted in Figure 3, bubble and dew points were recorded for this system. The goal was to investigate the influence of a cosolvent addition on the phase behavior of GMA + carbon dioxide. In Figure 3, it is possible to observe that the transition curves of the ternary system are located at much lower pressures in comparison to the  $CO_2$  + GMA binary system, showing that the addition of propane increases the solubilization power of the solvent mixture. It should also be noted from this figure that a reasonable prediction of phase behavior of the ternary system was achieved from the binary systems information.

Table 5. Vapor-Liquid Phase Transition Results for the System  $CO_2(1)$  + Propane (2) + GMA (3) of Mole Fraction x

		pressure $\pm \sigma$ /MPa				
$x_1$	$x_2$	T = 303  K	T = 313  K	T = 323  K	T = 333  K	T = 343  K
0.136	0.136	$1.81\pm0.01$	$2.00\pm0.01$	$2.22\pm0.01$	$2.42 \pm 0.01$	$2.63\pm0.04$
0.290	0.290	$2.69\pm0.01$	$3.22\pm0.01$	$3.74\pm0.01$	$4.42\pm0.01$	$5.08 \pm 0.01$
0.381	0.381	$3.15\pm0.01$	$3.80\pm0.01$	$4.54\pm0.01$	$5.31\pm0.01$	$6.18\pm0.03$
0.441	0.441	$3.58\pm0.01$	$4.32\pm0.01$	$5.09\pm0.01$	$5.92\pm0.01$	$6.80\pm0.01$
0.460	0.460	$3.73\pm0.02$	$4.44\pm0.01$	$5.17\pm0.02$	$6.01\pm0.02$	$6.90\pm0.02$
0.474	0.474	$3.90\pm0.01$	$4.63\pm0.01$	$5.44\pm0.03$	$6.24\pm0.03$	$7.10\pm0.01$
0.483	0.483	$4.10\pm0.01$	$4.86\pm0.01$	$5.66\pm0.01$	$6.44\pm0.02$	$7.23\pm0.02$
0.492	0.492	$4.19\pm0.01$	$4.97\pm0.01$	$5.76\pm0.01$	$6.51\pm0.01$	$7.10^a \pm 0.01$
0.495	0.495	$4.27\pm0.01$	$5.05\pm0.01$	$5.82\pm0.01$	$6.49\pm0.01$	-

<sup>*a*</sup> Dew points; all others are bubble points.



**Figure 3.** P-x-y equilibrium diagram for CO<sub>2</sub> + propane + GMA ternary system (solvent mixture: CO<sub>2</sub> to propane molar ratio of 1:1). Experimental data and calculated values from the PR-EoS: +, BP at 303 K;  $\blacksquare$ , BP at 313 K;  $\blacklozenge$ , BP at 323 K;  $\blacktriangle$ , BP at 333 K;  $\blacklozenge$ , BP at 343 K;  $\bigcirc$ , DP at 343 K; lines, PR-EOS.

#### Conclusions

In this work the phase behavior of binary and ternary systems involving CO<sub>2</sub>, propane, and GMA were investigated in the temperature range (303 to 343) K and pressures up to 13 MPa. Vapor—liquid equilibrium phase transitions were observed as bubble and dew points. The PR-EoS with the classical quadratic mixing rules provided a satisfactory representation for the binary and ternary experimental data. The addition of propane to carbon dioxide significantly improved the solvent power.

#### Literature Cited

- (1) Tomasko, D. L.; Li, H.; Liu, D.; Han, X.; Wingert, M. J.; Lee, L. J.; Koelling, K. W. A review of CO<sub>2</sub> applications in the processing of polymers. *Ind. Eng. Chem. Res.* **2003**, *42*, 6431–6456.
- (2) Hauthal, W. H. Advantages with supercritical fluids [review]. Chemosphere 2001, 43, 123–135.
- (3) Marr, R.; Gamse, T. Use of supercritical fluids for different processes including new developments—a review. *Chem. Eng. Process* 2000, 39, 19–28.
- (4) Hâncu, D.; Green, J.; Beckman, E. J. H<sub>2</sub>O<sub>2</sub> in CO<sub>2</sub>/H<sub>2</sub>O biphasic systems: green synthesis and epoxidation reactions. *Ind. Eng. Chem. Res.* 2002, *41*, 4466–4474.
- (5) West, K. N.; Wheeler, C.; McCarney, J. P.; Griffith, K. N.; Bush, D.; Liotta, C. L.; Eckert, C. A. In situ formation of alkylcarbonic acids with CO<sub>2</sub>. J. Phys. Chem. A 2001, 105, 3947–3948.
- (6) Chateauneuf, J. E.; Nie, K. An investigation of a Friedel–Crafts alkylation reaction in homogeneous supercritical CO<sub>2</sub> and under subcritical and split phase reaction conditions. *Adv. Environ. Res.* 2000, *4*, 307–313.
- (7) Leitner, W. Homogeneous catalysts for application in supercritical carbon dioxide as a 'green' solvent. C. R. Acad. Sci., Ser. IIc: Chim. 2000, 3, 595–600.
- (8) Guadagno, T.; Kazarian, S. G. High-pressure CO<sub>2</sub>-expanded solvents: simultaneous measurement of CO<sub>2</sub> sorption and swelling of liquid polymers with in-situ near-IR spectroscopy. *J. Phys. Chem. B* 2004, 108, 13995–13999.

- (9) Elvassore, N.; Vezzù, K.; Bertucco, A. Measurement and modeling of CO<sub>2</sub> absorption in poly(lactic-*co*-glycolic acid). *J. Supercrit. Fluids* 2005, 33, 1–5.
- (10) Kunita, M. H.; Rinaldi, A. W.; Girotto, E. M.; Radovanovic, E.; Muniz, E. C.; Rubira, A. F. Grafting of glycidyl methacrylate onto polypropylene using supercritical carbon dioxide. *Eur. Polym. J.* 2005, *41*, 2176–2182.
- (11) McHugh, M. A.; Krukonis, V. Supercritical Fluid Extraction: Principles and Practice, 2nd ed.; Butterworth-Heinemann: Oxford, U. K., 1994.
- (12) Perrut, M. Supercritical fluid applications: industrial developments and economic issues. *Ind. Eng. Chem. Res.* 2000, 39, 4531– 4535.
- (13) Hayes, H. J.; McCarthy, T. J. Maleation of poly(4-methyl-1-pentene) using supercritical carbon dioxide. *Macromolecules* **1998**, *31*, 4813– 4819.
- (14) Liu, Z.; Song, L.; Dai, X.; Yang, G.; Han, B.; Xu, J. Grafting of methylacrylate onto isotactic polypropylene film using supercritical CO<sub>2</sub> as a swelling agent. *Polymer* **2002**, *43*, 1183–1188.
- (15) Shiho, H.; DeSimone, J. M. Dispersion polymerization of glycidyl methacrylate in supercritical carbon dioxide. *Macromolecules* 2001, 34, 1198–1203.
- (16) Beuermann, S.; Buback, M.; Jürgens, M. Free-radical terpolymerization of styrene and two methacrylates in a homogeneous phase containing supercritical CO<sub>2</sub>. *Ind. Eng. Chem. Res.* **2003**, *42*, 6338–6342.
- (17) Ding, L.; Olesik, S. V. Dispersion polymerization of MMA in supercritical CO<sub>2</sub> in the presence of copolymers of perfluorooctylethylene methacrylate and poly(propylene glycol) methacrylate. *Macromolecules* **2003**, *36*, 4779–4785.
- (18) Mao, Y.; Gleason, K. K. Hot filament chemical vapor deposition of poly(glycidyl methacrylate) thin films using *tert*-butyl peroxide as an initiator. *Langmuir* 2004, 20, 2484–2488.
- (19) Byun, H. S.; Kim, J. G.; Yang, J. S. Phase behavior of the poly[hexyl (meth)acrylate]-supercritical solvents-monomer mixtures at high pressures. *Ind. Eng. Chem. Res.* 2004, 43, 1543-1552.
- (20) Lora, M.; McHugh, M. A. Phase behavior and modeling of the poly-(methyl methacrylate)-CO<sub>2</sub>-methyl methacrylate system. *Fluid Phase Equilib.* **1999**, *157*, 285–297.
- (21) Uzun, N. I.; Akgun, M.; Baran, N.; Deniz, S.; Dinçer, S. Methyl methacrylate + carbon dioxide phase equilibria at high pressures. J. *Chem. Eng. Data* **2005**, *50*, 1144–1147.
- (22) Zwolak, G.; Lioe, L.; Lucien, F. P. Vapor-liquid equilibria of carbon dioxide + methyl methacrylate at 308, 313, 323, and 333 K. Ind. Eng. Chem. Res. 2005, 44, 1021–1026
- (23) Byun, H. S. Phase behavior of carbon dioxide + methyl acrylate and carbon dioxide + ethyl acrylate systems at high pressures. J. Chem. Eng. Data 2002, 47, 359–362.
- (24) de La Fuente, J. C.; Mabe, G. D.; Bottini, S. B.; Brignole, E. A. Phase equilibria in binary mixtures of ethane and propane with sunflower oil. *Fluid Phase Equilib.* **1994**, *101*, 247–257.
  (25) de La Fuente, J. C.; Fornari, T.; Brignole, E.; Bottini, S. Phase
- (25) de La Fuente, J. C.; Fornari, T.; Brignole, E.; Bottini, S. Phase equilibria in mixtures of triglycerides with low-molecular weight alkanes. *Fluid Phase Equilib.* **1997**, *128*, 221–227.
- (26) Straver, E. J. M.; de Roo, J. L.; Peters, C. J.; de Swaan Arons, J. Phase behavior of the binary system propane and triestearin. J. Supercrit. Fluids 1998, 11, 139–150.
- (27) Lanza, M.; Ndiaye, P. M.; Tavares, F. W.; Oliveira, D.; Dariva, C.; Oliveira, J. V. Phase behavior of castor oil in compressed propane and *n*-butane. J. Supercrit. Fluids 2005, 34, 215–221.
- (28) Poling, B. E.; Prausnitz, J. M.; O'Connell, J. P. *The Properties of Gases and Liquids*, 5th ed.; McGraw-Hill: New York, 2000.
- (29) Marrero, J.; Gani, R. Group-contribution based estimation of pure component properties. *Fluid Phase Equilib.* 2001, 183–184, 183– 208.
- (30) Constantinou, L.; Gani, R. New group contribution method for estimating properties of pure compounds. *AIChE J.* **1994**, 40, 1967– 1710.
- (31) Franceschi, E.; Grings, M. B.; Frizzo, C. D.; Oliveira, J. V.; Dariva, C. Phase behavior of lemon and bergamot peel oils in supercritical CO<sub>2</sub>. *Fluid Phase Equilib.* **2004**, 226, 1–8.
- (32) Corazza, M. L.; Cardozo Filho, L. C.; Antunes, O. A.; Dariva, C. High-pressure phase equilibria of the related substances in the limonene oxidation in SCCO<sub>2</sub>. J. Chem. Eng. Data 2003, 48, 354–358.
- (33) Corazza, M. L.; Cardozo Filho, L. C.; Antunes, O. A.; Dariva, C. Phase behavior of the reaction medium of limonene oxidation in supercritical carbon dioxide. *Ind. Eng. Chem. Res.* 2003, 42, 3150– 3155.
- (34) Dariva, C.; Pinto, J. C.; Oliveira, J. V. Phase equilibria of polypropylene samples with hydrocarbon solvents at high pressures. J. Appl. Polym. Sci. 2001, 81, 3044–3055.
- (35) Angus, S.; Armstrong, B.; Reuck, K. M. International Thermodynamics Tables of the Fluid State: Carbon Dioxide; Pergamon Press: Oxford, 1976.

- (36) Peng, D. Y.; Robinson, D. B. A new two-constant equation of state. *Ind. Eng. Chem. Fundam.* **1976**, *15*, 59–64.
- (37) Cardozo-Filho, L. Modelagem da extração supercrítica de óleos essenciais. Ph.D. Dissertation, FEA/Unicamp, Campinas, Brazil, 1999.
- (38) Asselineau, L.; Bogdanic, G.; Vidal, J. A Versatile algorithm for calculating vapor-liquid equilibria. *Fluid Phase Equilib.* 1979, *3*, 273-290.
- (39) Press: W. H.; Teukolsky, S. A.; Vetterling, W. T.; Flannery, B. P. *Numerical Recipes in Fortran. The Art of Scientific Computing*, 2nd ed.; Cambridge University Press: New York, 1992.
- (40) Corazza, M. L.; Cardozo, Filho L.; Oliveira, J. V.; Dariva, C. A robust strategy for SVL equilibrium calculations at high pressures. *Fluid Phase Equilib.* 2004, 221, 113–126.
- (41) Corazza, M. L. Um estudo sobre equilíbrio de fases sólido-líquidovapor a altas pressões. Ph.D. Dissertation, PEQ/UEM, Maringá, Brazil, 2004.

- (42) Hamam, S. E. M.; Lu, B. C. Y. Isothermal vapor-liquid equilibria in binary system propane-carbon dioxide. J. Chem. Eng. Data 1976, 21, 200-204.
- (43) Fotouh, K.; Shukla, K. A comparative study of numerical methods for calculating phase equilibria in fluid mixtures from an equation of state. *Chem Eng. Sci.* **1996**, *51*, 3763–3771.
- (44) Stradi, B. A.; Kohn, J. P.; Stadtherr, M. A.; Brennecke, J. F. Phase behavior of reactants, products and catalysts involved in the allylic epoxidation of *trans*-2-hexen-1-ol to (2*R*,3*R*)-(+)-3-propyloxiranemethanol in high-pressure carbon dioxide. J. Supercrit. Fluids 1998, 12, 109-122.

Received for review October 25, 2005. Accepted December 14, 2005. The authors express their gratitude to CAPES and CNPq for financial support and scholarships.

JE050453P