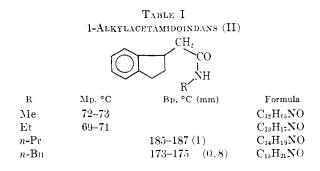
R

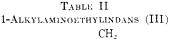
Me

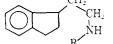
 \mathbf{Et}

n-Pr

n-Bu

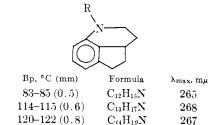






		1.		
\mathbf{R}	Bp, °C (mm)	Formula	$\lambda_{max}, m\mu$	$\epsilon imes 10^{-2}$
Me	90-92(0,5)	$\mathrm{C}_{12}\mathrm{H}_{17}\mathrm{N}$	266, 273	11.43,12.43
Et	104-105(0.6)	$\mathrm{C}_{13}\mathrm{H}_{19}\mathrm{N}$	266, 273	11.89,13.03
n-Pr	125 - 127(1)	$\mathrm{C}_{4}\mathrm{H}_{21}\mathrm{N}$	266, 273	11.42, 9.88
n-Bu	135 - 137(0.8)	$C_{15}H_{23}N$	266, 273	11.63, 10.18

 TABLE III
 1,2,3,3a-Tetrahydro-1-alkylcyclopenta[de]quinolines (VI)



107 - 109(1)

 $\epsilon \times 10^{-2}$

67.59

64.15

38.04

31.72

262

the mixture was heated at 70–80° with stirring for 0.5 hr in the presence of light. It was then cooled and poured onto ice, basified with NaOH under cooling, extracted (PhH), and tosylated with TsCl (6 g, 31.6 nimoles) in PhH solution under stirring at $5-8^{\circ}$ in the beginning and later at 40° with simultaneous addition of 3 N NaOH (25 ml) to keep the mass alkaline. The PhH layer was separated out and the tertiary amine was repeatedly extracted (6 N HCl). The combined acid extracts were basified with NaOH under cooling, extracted (Et₂O), and dried (Na₂SO₄), and the base was distilled. The yield varied from 30-40%. The physical characteristics of VI are reported in Table III.

 $\mathrm{C}_{15}\mathrm{H}_{21}\mathrm{N}$

Acknowledgments.—The authors' thanks are due to the Council of Scientific and Industrial Research, New Delhi, India, for part financial support and to the Director. Central Drug Research Institute, Lucknow, India, for the amebicidal test report.

Antimalarials. 4-Substituted 1H-Pyrazolo[3,4-b]quinolines

ROBERT G. STEIN, JOHN H. BIEL, AND TARA SINGH

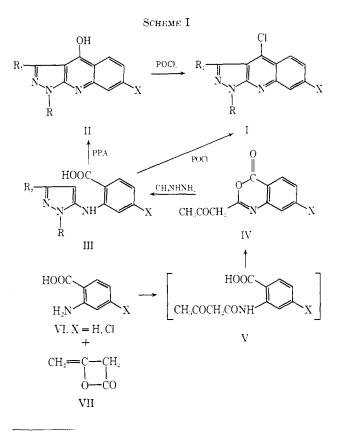
Research Laboratories, Aldrich Chemical Co., Inc., Milwaukee, Wisconsin 53210

Received August 11, 1969

Pyrazole derivatives are known to possess various kinds of biological activity. For example, the pyrazole-[3,4-b] pyrimidine derivative, an isostere of caffeine, is indistinguishable from caffeine in its diuretic properties

and is also a strong CNS stimulant.¹ 5-Aminopyrazolo [3,4-b] pyridines are vasodilators or cardiotonics.² 1 - Substituted 3 - dimethylaminoalkoxy - 1H - indazoles show sedative, muscle relaxant, and antiinflammatory properties.³ Several pyrazole derivatives, where the pyrazole ring is not fused with another ring, such as substituted aminopyrazoles, possess antiinflammatory, analgetic, antipyretic, adrenolytic, narcosis-potentiating, and antirheumatic activity.⁴ Several derivatives of 1-phenyl-3-methyl-4-(substituted amino)-1H-pyrazolo [3,4-b] quinolines (anilino and substituted anilino)⁵ and 1,3-dimethyl-1H-pyrazole [3,4-b] quinoline^{6,7} have been prepared but not tested.

We were interested in combining the features of the pyrazole ring, a substituted quinoline, and an "antimalarial" side chain in one molecule for antimalarial testing. The key intermediate required was a 4-chloro-1H-pyrazolo[3,4-b]quinoline (I), in which the active Cl could be replaced with suitable amines expected to impart antimalarial activity to the final products. The method for preparing it is outlined in Scheme I.



(1) P. Schmidt, K. Eichenberger, and M. Wilhelm, Angew. Chem., 73, 15 (1961): G. deStevens, "Diuretics," Academic Press, New York, N. Y., 1963, pp 21-23.

(3) G. Palazzo, G. Corsi, L. Baiocchi, and B. Silvestrini, J. Med. Chem., 9, 38 (1966).

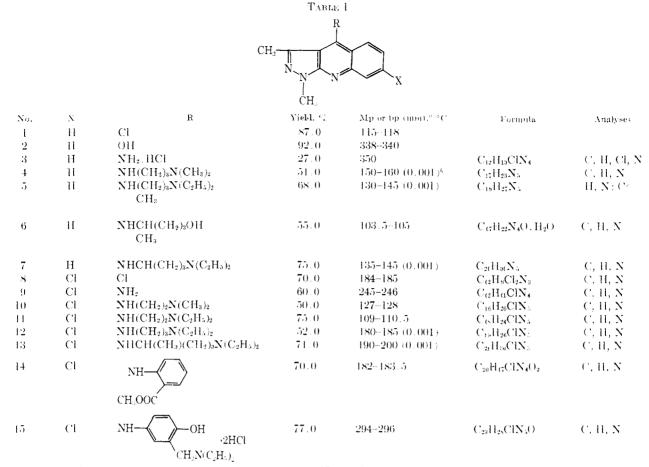
(4) E. Jucker, A. J. Lindenmann, and E. Rissi, U. S. Patent 3,041,342
(1962). For other references see K. Eichenberger, et al., Helv. Chim. Acta,
48, 524 (1965); Naturvissenschaften, 52, 106 (1965); J. Druery and P. Schmidt, U. S. Patent 3,064,005 (1962); H. Snyder, U. S. Patent 3,293,261;
(1966); Chem. Abstr., 66, 46424g (1967); J. B. Bocking, U. S. Patent 3,097,-210 (1963); Belgian Patent 612,971 (1962); D. E. Wright, U. S. Patent 3,012,890 (1963).

(5) A. Brack, Ann., 681, 105 (1965).

(6) G. Wolfrum, R. Puetter, H. G. Hanke, and K. H. Menzel, German Patent 1,152,421 (1963); Chem. Abstr., 60, 2945f (1964).

(7) G. Wolfrum, R. Puetter, H. G. Hanke, and K. H. Menzel, Belgian Patent 632,758 (1963); Chem. Abstr., 61, 756e (1964).

⁽²⁾ C1BA Ltd., Netherlands Patents SW 359/66, 15786/66, 16738/66 (July 13, 1967); Netherlands Patents Report, Vol. 4, No. 29, 1967.



* All melting points are uncorrected. * Distillation was done in a Kugehohr apparatus. C: caled, 70.12; found, 69.44.

Biological Tests.—Compounds 1–15 and the intermediates IV (X = H, Cl) and III (R = R₁ = CH₃; X = H, Cl) were tested for their antimalarial activity against *Plasmodium berghei* in mice by Dr. L. Rane of the University of Miami, Fla.⁸

The intermediates and the final compounds showed no appreciable antimalarial activity. Compounds 7 and 13, which have the same side chain as chloroquine, showed a mean survival time of 7.2 and 9.6 days (control 6.0-6.5 days), respectively, at a dose of 320 mg/kg, and compound 15 showed a mean survival time of 11.2 days at a dose of 640 mg/kg. A minimum mean survival time of 13.0 days or more is required for the compound to qualify as being active and the animal (s) must live for 60 days or more when the drug can be called curative.

Experimental Section

The yields, melting points, and analyses for 1-15 are given in Table I.

2-Acetonylbenzoxazine (IV, X = H) and N-(1,3-dimethyl-5pyrazolyl)anthranilic acid (III, X = H) were made according to the procedure of Puetter, *et al.*⁹

2-Acetonyl-7-chlorobenzoxazine (IV, X = Cl) was made by the same procedure as for IV (X = H), starting from 5-chloro-2-aninobenzoic acid and substituting PhCl as a solvent for CCl₄. The product was crystallized from THF; yield 50%, mp 186–188°. Anal. (C₁₁H₈ClNO₃) C, H, N.

4-Chloro-N-(1,3-dimethyl-5-pyrazolyl)anthranilic acid (III, X = Cl) was prepared in 60% yield by the same procedure as for

(8) T. S. Osdene, P. B. Russell, and L. Rane, J. Med. Chem., 10, 431 (1967)
(9) R. Puetter, G. Wolfrum, and H. G. Hanke, U. S. Patent 3,257,410 (1966).

III (X = H) and crystallized from EtOH-H₂O: mp 232-233°, Anal. (C₁₁H₆ClN₃O₂) H; C; calcd, 54.25; found, 53.78; N; calcd, 15.80; found, 15.24. None of the several other analyses carried out on this compound checked well. However, the subsequent compounds obtained from it analyzed satisfactorily.

4-Chloro-1,3-dimethyl-1H-pyrazolo[3,4-b] quinoline (1) and **1,3-dimethyl-4-hydroxy-1H-pyrazolo**[3,4-b] quinoline (2) were made according to the procedure of Wolfrum, *et al.*^{6,5}

4,7-Dichloro-1,3-dimethyl-1H-pyrazolo[**3,4**-*b*]**quinoline** (8) was prepared by the procedure mentioned for 1 and was crystallized from CHCl₃.

4-Amino-1,3-dimethyl-1H-pyrazolo[**3,4**-*b*]**quinoline** (**3**), - A solution of 4-chloro-1,3-dimethyl-1H-pyrazolo[3,4-*b*]-quinoline (6.93 g, 0.03 mol) in 50 ml of PhOH was heated to 70° and $(NH_4)_2CO_3$ (6.0 g, 0.625 mol) was added to it portionwise with stirring over a period of 0.5 hr. The mixture was then heated at 120° for 2 hr, cooled, and poured into 450 ml of Et₂O. 11CI gas was passed through the Et₂O solution and the precipitated salt was filtered, washed with a little H₂O, and crystallized from H₂O; yield 2.5 g.

4-Amino-7-chloro-1,3-dimethyl-1H-pyrazolo[**3,4-b**] **quinoline** (**9**) was prepared by the procedure described for **3**, except that the reaction mixture was poured into $10^{C_{1}}$ NaOH solution and not Et₂O. The precipitated product was filtered and crystallized from EtOH to give a yellow solid.

4-Substituted Amino-1H-pyrazolo[3,4-b]quinolines (**4 7**, **10–14**).---All of these derivatives were prepared by one general procedure exemplified by the preparation of 1.3-dimethyl-4-(4-diethylamino)-1-methylbutylamino)-1H-pyrazolo[3,4-b]quinoline (**7**).

A solution of 4-chloro-1,3-dimethyl-1H-pyrazolo-[3,4-b]quinoline (8.0 g, 0.0346 mol), 2-amino-4-diethylaminopentane (10.0 g, 0.063 mol), and 50.0 g of PhOH was heated at 100° for 12 hr. The reaction mixture was cooled, poured into 2 N NaO, and extracted with three 150-ml portions of Et₂O. The Et₂O extracts were combined and extracted with three 100-ml portions of $10C_{C}$ AcOH. The AcOH solution was basified and extracted iEt₂O), and the extracts were dried (K₂CO₃), filtered, and concentrated to an oil, which was distilled under high vacuum. Compound 6 solidified after the reaction mixture was poured into 2 N NaOH and left overnight and was crystallized from EtOH– H₂O. The same was the case with 14, which was crystallized from DMF-H₂O. Compounds 10 and 11 solidified after the dried Et₂O extract was concentrated and were crystallized from EtOAc and petroleum ether (bp 30-60°), respectively.

7-Chloro-1,3-dimethyl-4-(3-diethylaminomethyl-4-hydroxyanilino)-1H-pyrazolo[3,4-b]quinoline (15).—A solution of 3diethylaminomethyl-4-hydroxyaniline (5.7 g, 0.02 mol) in a mininum amount of H_2) was neutralized with dilute NaOH to congo red paper. To this was added 4,7-dichloro-1,3-dimethyl-1Hpyrazolo[3,4-b]quinoline (5.0 g, 0.02 mol) and 100 ml of ethoxyethanol. The mixture was refluxed for 4 hr. A clear solution formed after 2 hr and then a yellow solid separated. The reaction was cooled, and the yellow solid was filtered and crystallized from Me₂CO-H₂O.

Acknowledgment.—This work was supported by the U. S. Army Medical Research and Development Command under Research Contract No. DA-49-193-MD-2869. This is Contribution No. 487 from the Army Research Program on Malaria.

Febrifugine Antimalarial Agents. I. Pyridine Analogs of Febrifugine

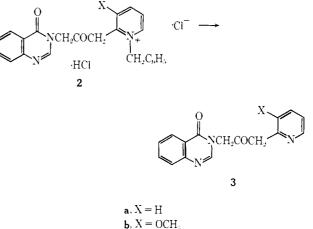
MORRIS FISHMAN AND PHILIP A. CRUICKSHANK

Central Research Department, Chemical Research and Development Center, FMC Corporation, 8, Princeton, New Jersey 08540

Received Scptember 12, 1969

The alkaloid febrifugine (1) has been shown to be the active ingredient of the ancient antimalarial preparation Ch'ang Shan.¹ Although 1 is effective against avian malarias.² Plasmodium cynomolgi in monkeys,³ showed an improved chemotherapeutic index against *Plasmodium lophurae* in ducks;² one analog was tested in limited clinical trails, but was ineffective against P. *vivax* and P. *falciparum*.

We have now prepared 3- $[\beta$ -keto- γ -(3-hydroxy-2pyridyl)propyl]-4-quinazolone (**3c**) (Table I), in which the piperidine ring of the side chain has been replaced by pyridine. Baker and McEvoy⁸ synthesized the





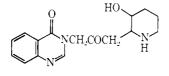
pyridinium derivative **2b**, and described hydrogenolysis of the corresponding free base to the methyl ether **3b** using Raney Ni catalyst. However, no attempt to prepare **3c** by cleavage of the MeO group was reported.

Working with the desoxy analog $2a^{s}$ as a model compound, we found that hydrogenolysis of the benzyl group could be effected smoothly over Pd-C, affording $3-[\beta-\text{keto}-\gamma-(2-\text{pyridyl})\text{propyl}]-4-\text{quinazolone}$ (3a). The MeO derivative 2b gave 3b under identical conditions.

			TABLE I					
$3-[\beta$ -Keto- γ -(3-substituted 2-pyridyl)propyl]-4-quinazolones								
Compd	Х	Yield, %	Mp, °C	$\mathbf{Formula}^{c}$				
3a	Н	$\overline{59}$	$209-212^{a}$	$C_{10}H_{13}N_3O_2 \cdot 2HCl \cdot H_2O$				
3b	OCH_3	41	$151 - 155^{b}$	$\mathrm{C}_{17}\mathrm{H}_{15}\mathrm{N}_{3}\mathrm{O}_{3}$				
3e	OH	53	$211-214 \operatorname{dec}^a$	$\mathrm{C_{16}H_{13}N_3O_3\cdot 2HCl\cdot 1.5H_2O}$				

^a Washed with AcMe, Et₂O. ^b Recrystallized from MeOH; lit.⁷ mp 157-158°. ^c All compounds were analyzed for C, H, N.

and *Plasmodium berghei* in mice,⁴ it has poor activity against *Plasmodium falciparum* and *Plasmodium vivax*,⁴⁻⁶ in addition, it is a powerful emetic and has a low chemotherapeutic index.⁴ Several analogs of 1^{τ}



1 (1) J. B. Koepfli, J. A. Brockman, Jr., and J. Moffat, J. Am. Chem. Soc., 72, 3323 (1950).

(2) R. Hewitt, E. R. Gill, W. S. Wallace, and J. H. Williams, Am. J. Trop. Med. Hyg., 1, 768 (1952).

(3) F. G. Henderson, C. L. Rose, P. H. Harris, and K. K. Chen, J. Pharmacol. Exptl. Therap., 95, 191 (1949).

(4) R. N. Chaudhuri, B. N. Dutta, and N. K. Chakravarty, Indian Med. Gaz., 89, 660 (1954).

(5) G. R. Coatney, W. C. Cooper, W. B. Culwell, W. C. White, and C. A. Imboden, Jr., J. Natl. Malaria Soc., 9, 183 (1950).

(6) V. A. Trevino, L. A. Reyes, and M. F. Mendoza, Rev. Inst. Salubridad Enfermedades Trop. (Mex.), 13, 253 (1953).

(7) B. R. Baker, R. E. Schaub, J. P. Joseph, F. J. McEvoy, and J. H. Williams, J. Org. Chem., 17, 141, 149, 157, 164 (1952); 18, 133, 138 (1953).

For the preparation of **3c**, the intermediate 1-benzyl-3-hydroxy-2- $[\beta$ -keto- γ -(4-quinazolon-3-yl)propyl]pyridinium chloride hydrochloride (**2c**) was hydrogenolyzed over Pd-C.

Compounds $3\mathbf{a}-\mathbf{c}$ were assayed against *P. berghei* in mice and *Plasmodium gallinaceum* in chicks.⁹ No antimalarial activity was observed.

Experimental Section

Melting points were determined on a Thomas-Hoover "Uni-Melt" capillary melting point apparatus and are not corrected. The ir and nmr spectra were as expected.

1-Benzyl-3-hydroxy-2- $[\beta$ -keto- γ -(4-quinazolon-3-yl)propyl]pyridinium Chloride Hydrochloride (2c).—A solution of 2b (13.7 g, 0.029 mole) in 573 ml of 48% aqueous HBr was refluxed for 18 hr. After cooling, the solution was evaporated to dryness *in vacuo*. A saturated solution of NaHCO₃ was added to the residue; the resulting mixture was extracted (CHCl₃), and the

⁽⁸⁾ B. R. Baker and F. J. McEvoy, *ibid.*, 20, 118 (1955),

⁽⁹⁾ The screening tests were carried out at the University of Miami, Miami, Fla., under the direction of Dr. L. Rane. Details of the mouse screen with *P. berghei* have been published [T. S. Osdene, P. B. Russell, and L. Rane, *J. Med. Chem.*, **10**, 431 (1967)].