Attempted Esterification of 2-Diethylaminoethanol. The procedure was similar to that of 2b. Evaporation and column chromatography of the reaction mixture gave various fractions which contained at least five short-wave uv-absorbing products, which were dark brown intractable oils which could not be obtained crystalline upon further chromatography (column and preparative tlc).

Attempted Esterification of Veracevine. The esterification of veracevine<sup>†</sup> (which contains seven hydroxyl groups, three of which are normally acylable) in a manner similar to the procedures described above was not selective and gave a complex mixture of products, none of which were fully characterized.

Acknowledgment. The authors wish to thank Dr. Everette L. May of this institute for the analgesic assays and valuable discussions and Elizabeth McNeal and Louise Atwell for technical assistance.

### References

- (1) J. W. Daly, B. Witkop, P. Bommer, and K. Biemann, J. Amer. Chem. Soc., 87, 124 (1965)
- (2) T. Tokuyama, J. W. Daly, and B. Witkop, J. Amer. Chem. Soc., 91, 3931 (1969).
- (3) J. E. Warnick, E. X. Albuquerque, and F. M. Sansone, J. Pharmacol. Exp. Ther., 176, 497 (1971).
- (4) E. X. Albuquerque, J. W. Daly, and B. Witkop, Science, 172, 995 (1971).

†Obtained from the mild hydrolysis of veratridine as described in ref 21.

- (5) O. Jeger, J. Norymberski, S. Szpilfogel, and V. Prelog, Helv. Chim. Acta, 29, 684 (1946).
- (6) R. Adams and L. H. Ulich, J. Amer. Chem. Soc., 42, 599 (1920)
- (7) G. F. Smith, Advan. Heterocycl. Chem., 2, 287 (1963).
- (8) J. M. Tedder, Chem. Rev., 55, 787 (1955).
  (9) L. F. Fieser and M. Fieser, "Reagents for Organic Synthesis," Vol. 1, Wiley, New York, N. Y., 1967, p 1222.
- (10) L. Almirante and G. Tosolini, J. Org. Chem., 26, 177 (1961).
- (11) R. C. Parish and L. M. Stock, J. Org. Chem., 30, 927 (1965).
- (12) J. W. Daly, C. R. Creveling, and B. Witkop, J. Med. Chem., 9, 273 (1966).
- (13) C. R. Creveling, J. W. Daly, and B. Witkop, J. Pharmacol. Exp. Ther., 158, 46 (1967).
- (14) C. R. Creveling, J. W. Daly, R. T. Parfitt, and B. Witkop, J. Med. Chem., 11, 596 (1968).
- (15) H. Blaschko and T. L. Chrusciel, J. Physiol. (London), 151, 272 (1960).
- (16) A. E. Jacobson and E. L. May, J. Med. Chem., 8, 563 (1965)
- (17) T. D. Perrine, L. Atwell, I. B. Tice, A. E. Jacobson, and E. L. May, J. Pharm. Sci., 61, 86 (1972).
- (18) K. Zeile and A. Heusner, Chem. Ber., 90, 2809 (1957).
- (19) H. E. Zaugg, U. S. Patent 2,927,925 (1960); Chem. Abstr., 54, 14293 (1960).
- (20) L. Knorr and K. Hess, Justus Liebigs Ann. Chem., 236, 317 (1886)
- (21) S. W. Pelletier and W. A. Jacobs, J. Amer. Chem. Soc., 75, 3248 (1953).

# A New Nonsteroidal Antiinflammatory Agent. 3.<sup>1</sup> Analogs of 2-Substituted 5-Benzothiazoleacetic Acids and Their Derivatives

Hiroki Miyamatsu,\* Shinji Ueno, Mitsuhiro Shimizu, Jinichi Hosono, Masazumi Tomari, Keiichi Seida, Tadavuki Suzuki, and Jin Wada

Department of Research and Development, Tokyo Tanabe Company, Ltd., Tokyo, Japan. Received November 9, 1973

Compounds of 5-benzothiazole- $\alpha$ -alkylacetic acid with substitutions at the 2 position and/or the alkyl function were synthesized and their pharmacological activities studied. Introduction of a methyl group  $\alpha$  to the acetic acid function of 2-phenyl-5-benzothiazoleacetic acid lowered toxicity and enhanced antiinflammatory activity relative to that of phenylbutazone employed as a standard.

We previously reported the synthesis of a series of 2substituted 5-benzothiazoleacetic acids and studied their antiinflammatory activities.1 It was found that the most active and the least toxic compound among them was 2phenyl-5-benzothiazoleacetic acid (9). We therefore further synthesized several compounds with varied substituents on the  $\alpha$  carbon of the acetic acid function in order to investigate whether such modification affected the pharmacological activities. For the same purpose, some benzothiazolineacetic acids were also synthesized.

Chemistry. General schemes for the synthesis of 2-phenyl-5-benzothiazole- $\alpha$ -alkylacetic acid (1a-j, 2, 3) are shown in Schemes I and II.

The many synthetic routes could be classified into two general categories. In the first category (type I), the benzothiazole skeleton was synthesized previous to alkylating the active methylene of the acetic acid at the 5 position. The second category (type II) involved the initial alkylation of the carbon  $\alpha$  to the nitrile function of p-chlorophenylacetonitrile (16) followed by subsequent condensation with an appropriate moiety to form the benzothiazole skeleton.

Routes A-F in Scheme I belonged to the type I synthesis. The  $\alpha$ -alkylacetic acid moiety was achieved by alkylating the carbon  $\alpha$  to any of three functional groups: nitrile, ester, and acid.

Synthesis from the nitrile was achieved by methylating 2-phenyl-5-benzothiazoleacetonitrile (4) with methyl iodide using sodium amide. The product,  $\alpha$ -(2-phenyl-5benzothiazolyl)- $\alpha$ -methylacetonitrile (5), could be hydrolyzed directly (route A) or by means of an initial conversion to its amide 6 followed by hydrolysis to yield the desired product 1a (route B). Higher yields of 1a were obtained if ethyl carbonate was used to obtain 7 followed by methylation and hydrolysis via the amide.

Ethyl 2-phenyl-5-benzothiazolemalonate (12), obtainable from the ester 11 by reaction with ethyl carbonate in sodium ethoxide, was alkylated with subsequent hydrolysis to yield either 1a or 2 (route C). Compound 11 could also be methylated directly at room temperature and hydrolyzed to the product la (route D) but the yield was only 25%. Furthermore, at reflux the disubstituted  $\alpha$ -(2phenyl-5-benzothiazolyl)- $\alpha$ -methylpropionic acid (3) was obtained in 50% yield when 11 was subjected to methylation (route E). Ethylation of 11 at elevated temperature yielded 2 in 80% yield (route D).

The acid 9, when treated with n-butyllithium and methyl iodide in the presence of diisopropylamine, gave the lithium salt which was immediately suspended in water and acidified to afford 1a in 45% yield (route F). Ethylation by this route proved to be difficult.

Type II synthesis included route G in Schemes I and II.

Scheme I. A Synthetic Route to 2-Phenyl-5-benzothiazole- $\alpha$ -alkylacetic Acid (1a, 2, 3)

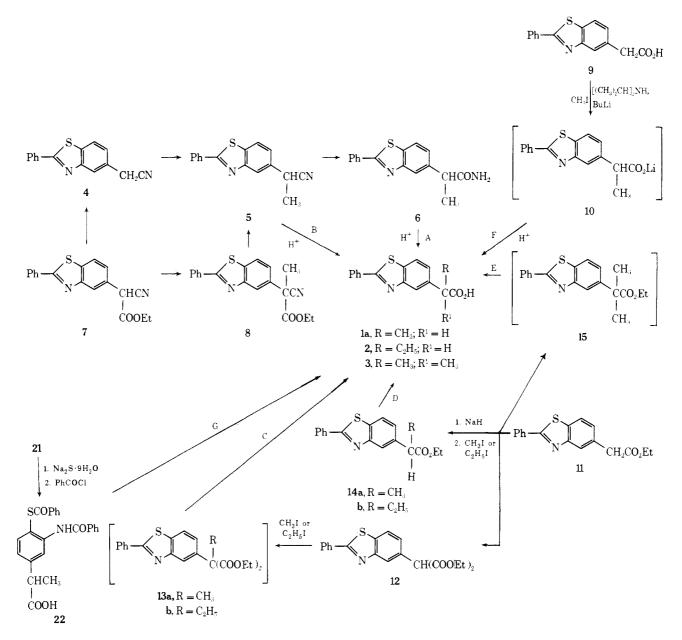
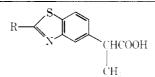
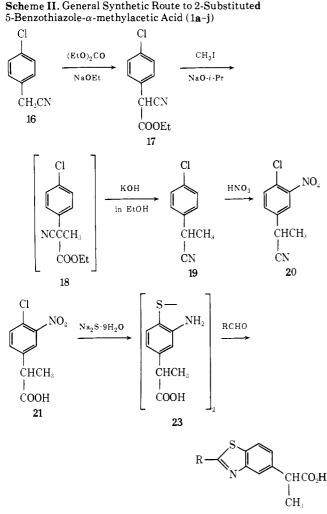


Table I. 2-Substituted 5-Benzothiazole- $\alpha$ -methylacetic Acids



	3	a.		$\operatorname{CH}_{\mathbb{C}}$		
Compd no.	R	Yield, %	Mp, °C	Crystn solvent	Formula	Antiinflam act. (% inhibition of edema) (100 mg/kg po)
1a	$C_6H_5$	62.0	142-143	CHCl3-ligroine	$C_{16}H_{13}NO_2S$	59.9
1b	$2-\mathrm{ClC}_6\mathrm{H}_4$	38.5	134-136	CHCl <sub>3</sub> -ligroine	$C_{16}H_{12}ClNO_2S$	22.5
1c	4- <i>i</i> -PrC <sub>6</sub> H <sub>4</sub>	29.7	132 - 133	CHCl <sub>3</sub> -ligroine	$C_{19}H_{19}NO_2S$	24.3
1d	$2-\mathrm{HOC}_{6}\mathrm{H}_{4}$	42.4	162 - 163	CHCl <sub>3</sub> -ligroine	$\mathbf{C}_{16}\mathbf{H}_{13}\mathbf{NO}_{3}\mathbf{S}$	17.0
1e	$4-HOC_6H_4$	34.3	208 - 210	THF-ligroine	$C_{16}H_{13}NO_3S$	18.3
1f	$4-CH_{3}OC_{6}H_{4}$	40.6	147 - 148	CHCl <sub>3</sub> –ligroine	$C_{17}H_{15}NO_3S$	31.7
1 g	$3,4-(CH_{3}O)_{2}C_{6}H_{3}$	45.0	194 - 195	CHCl <sub>3</sub> -ligroine	$C_{18}H_{17}NO_4S$	27.4
1h	$4 - (CH_3)_2 NC_6 H_4$	37.0	201 - 203	i-PrOH	$C_{18}H_{18}N_2O_2S$	45.7
1i	$4-CH_3C_6H_4$	48.4	166 - 167	CHCl <sub>3</sub> –ligroine	$C_{17}H_{15}NO_2S$	37.0
1j	1-Naphthyl	28.5	150 - 151	CHCl <sub>3</sub> –ligroine	$\mathrm{C}_{20}\mathrm{H}_{15}\mathrm{NO}_2\mathrm{S}$	42.1
Phenylb	utazone					<b>56</b> .0

"All compounds were analyzed for C, H, and N.

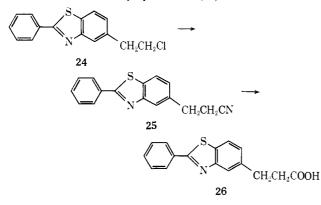


1a-j, R = phenyl, monoor disubstituted phenyl

Route G involved reaction of 21 with an aqueous solution of sodium sulfide nonahydrate followed by condensation with benzoyl chloride at low temperature to give 3-benzoylamino-4-benzoylthiophenyl- $\alpha$ -methylacetic acid (22). Subsequent ring closure converted 22 in good yield to the product 1a.

The preferred method of synthesis of 1a was that illustrated in Scheme II. Thus,  $\alpha$ -(4-chlorophenyl)- $\alpha$ -methylacetonitrile (19) was obtained in three steps from the readily available *p*-chlorophenylacetonitrile (16). Nitration of 19 followed by hydrolysis afforded 21 which was then allowed to react with sodium sulfide nonahydrate to yield bis[2-amino-4-(1-carboxy)ethylphenyl] disulfide (23). The

Scheme III. A Synthetic Route for 2-Phenyl-5-benzothiazolepropionic Acid (26)



desired product 1a was obtained by condensing 23 with benzaldehyde. Furthermore, this route proved more versatile since 1b-j could be obtained by condensing 23 with appropriate aldehydes.

Scheme III depicts the synthesis of 2-phenyl-5-benzothiazolepropionic acid (26). The starting material, 2-phenyl-5-(2-chloroethyl)benzothiazole (24),<sup>1</sup> was allowed to react with KCN in DMSO to afford the corresponding nitrile 25 which was subsequently hydrolyzed to yield the product 26.

3-Methyl-2-phenyl-5-benzolineacetic acid (29) was synthesized by heating 9 in an autoclave containing an acidic solution of methyl iodide in methanol. The product was then reduced and hydrolyzed to yield 29 (Scheme IV).

**Pharmacology and Results.** Antiinflammatory activities were assessed by the inhibition of edema formation in the hind paw of rats (Wister Strain male rat, body wt 150–180 g, five rats per group) in response to a subplanter injection of carrageenin (1%, 0.05 ml). The experimental procedure followed that of Winter, *et al.*<sup>2</sup> Carrageenin was injected 1 hr after oral administration of the test compound as a CMC suspension (100 mg/kg) and edema formation was measured 3 hr after injection. The response of the drug-treated animals was compared with that of carrageenin alone, some receiving vehicle alone and others receiving phenylbutazone (100 mg/kg).

Surveying the various derivatives, it was found that when one of the  $\alpha$  hydrogens of the acetic acid function of 9 was replaced with an alkyl group, only the methyl-substituted compound 1a showed an enhancement of antiinflammatory activity (Table IV). All other alkyl substitutions yielded compounds which had only half of the antiinflammatory activity of phenylbutazone (Tables I-III). On the other hand, changing the chain length of the carboxylic acid function from an acetic to a propionic (26) resulted in a compound that had almost the same antiinflammatory activity as 9.

Placement of another carboxylic function  $\alpha$  to the carbonyl (e.g., 12) dramatically reduced activity. However, it should be noted that it was the carboxylic ester 12 which was tested and not the carboxylic acid.

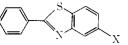
Compound 29 which has a methyl function at the 3 position of the benzothiazoline ring demonstrated only half of the antiinflammatory activity of either phenylbutazone or 9.

Analgesic activity was determined by the repeated characteristic stretching movements of the mouse (ICR-JCL male mouse, body wt 15–20 g, ten mice per group) in response to an intraperitoneal injection of 0.6% acetic acid. The experimental procedure followed that of Koster, *et al.*<sup>3</sup> The stretching movement was measured at four time intervals (10–15, 25–30, 40–45, and 55–60 min) after injection of acetic acid. The test compounds were administrated as a CMC suspension (30, 50, 100, 200, and 300 mg/kg, respectively). The response of drug-treated animals was compared with that of acetic acid alone, some receiving vehicle alone and others receiving phenylbutazone and aminopyrine (30, 50, 100, 200, and 300 mg/kg, respectively). The results were calculated according to the method of Litchfield and Wilcoxon<sup>4</sup> (Table V).

It was found that la and 29 were equal to or more effective than either aminopyrine or 9 as analgesic agents. They could be arranged in a descending order of activity: 29, aminopyrine, la, and 9; however, the difference between the first three was small.

 $LD_{50}$  values after 72 hr were determined by oral administration to groups of ten mice (ICR) (Table VI). Three compounds were found to have lower toxicity than 9. Compound 1a showed a slight reduction in toxicity, whereas 26 and 29 were found to be only half as toxic as 9.

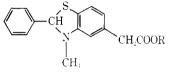
## Table II. 5-Substituted 2-Phenylbenzothiazoles



Compd no.	x	Yield, %	Mp, °C	Formula <sup>4</sup>	Antiinflam act. (% inhibition of edema) (100 mg/kg po)
14a	$-C(CH_3)HCOOC_2H_5$	25.2	4344	$C_{18}H_{17}NO_2S$	50.0
30	$-C(CH_3)HCOOCH(CH_3)_2$	90.5	51 - 53	$C_{18}H_{18}NO_2S$	34.9
2	$-C(C_2H_5)HCOOH$	96.4	139 - 140	$C_{17}H_5NO_2S$	30.7
12	$-CH(COOC_2H_5)_2$	78.2	132 - 134	$C_{20}H_{19}NO_4S$	8.1
3	$-C(CH_3)_2COOH$	57.7	150 - 151	$C_{17}H_{15}NO_2S$	25.1
<b>26</b>	$-CH_2CH_2COOH$	70.2	148 - 150	$\mathrm{C}_{15}\mathrm{H}_{13}\mathrm{NO}_{2}\mathrm{S}$	52.8
9	-CH <sub>2</sub> COOH	75	178 - 179	$C_{15}H_{11}NO_2S$	57.2

"All compounds were analyzed for C, H, and N.

Table	III. 3-N	/lethyl-2-phenyl	-5-benzothiazolineacetic	Acid and Its Methyl Ester
-------	----------	------------------	--------------------------	---------------------------



Compd no.	R	Yield, %	Mp, ℃	${f Formula}^a$	Antiinflam act. (% inhibition of edema) (100 mg/kg po)
28	$CH_3$	82.6	88–90	C <sub>17</sub> H <sub>17</sub> NO <sub>2</sub> S	21.0
29	Ĥ	<b>95</b> .0	129 - 130	$C_{16}H_{15}NO_2S$	29.7

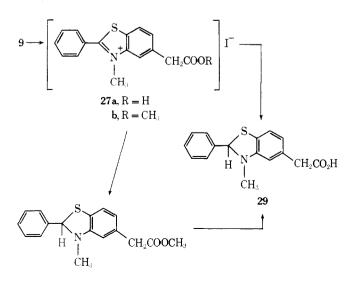
"All compounds were analyzed for C, H, and N.

Table IV. Inhibitory Effects of 2-Phenyl-5-benzothiazoleacetic Acid (9) and 2-Phenyl-5-benzothiazole- $\alpha$ -methylacetic Acid (1a) on the Swelling of the Rat Hind Paw Induced by Carrageenin

Compd no.	Group	Dose, mg/kg po	$\frac{\mathbf{Swelling}}{\%}$	Inhibition, %
	Control	·····	$75.6 \pm 4.44^{n}$	
1a	2-Phenyl-5-benzothiazole- $\alpha$ -methylacetic acid	50	$45.2 \pm 2.95$	40.2
	·	100	$39.2 \pm 2.54$	48.2
		200	$29.3 \pm 2.60$	61.2
9	2-Phenyl-5-benzothiazoleacetic acid	50	$55.2~\pm2.00$	27.0
	•	100	$39.8\pm1.92$	47.4
		200	$30.2\pm2.54$	<b>6</b> 0 . 1

"Mean  $\pm$  S.E.

Scheme IV. A Synthetic Route to 3-Methyl-2-phenyl-5-benzothiazolineacetic Acid (29) and Its Methyl Acetate 28



Therefore, judging from the three criteria, 1a and 29 could be suitable for further research as possible low toxicity, antiinflammatory, and/or analgesic drugs.

## **Experimental Section**

Melting points were determined on a Mitamura Riken melting point apparatus and are corrected. The ir (KBr) and nmr (CDCl<sub>3</sub> or DMSO- $d_6$ ) spectra of all the new compounds were consistent with their structures. Where analysis is indicated only by the symbols of the elements, analytical results obtained for those elements were within  $\pm 0.4\%$  of their theoretical values.

Ethyl  $\alpha$ -(2-Phenyl-5-benzothiazolyl)- $\alpha$ -cyanoacetate (7). Into a mixture of 2-phenyl-5-benzothiazoleacetonitrile<sup>1</sup> (4, 1.31 g, 0.005 mol) and ethyl carbonate (excess), NaOEt [prepared from Na (0.14 g) and absolute EtOH] was added dropwise with stirring. The reaction mixture, after removal of solvent under reduced pressure at 80-90°, was poured into ice-H<sub>2</sub>O. The resulting solution was extracted with ether and the ethereal layer was then washed with 10% aqueous NaOH. The alkaline extracts were acidified (AcOH) to pH 5 to give a white solid. Recrystallization from EtOH gave pure 7 (1.42 g, 84.1%), mp 118-119°. Anal. (C<sub>18</sub>H<sub>14</sub>N<sub>2</sub>O<sub>2</sub>S) C, H, N.

Ethyl  $\alpha$ -(2-Phenyl-5-benzothiazolyl)- $\alpha$ -cyanopropionate (8). Into sodium isopropoxide [prepared from Na (0.1 g) and *i*-PrOH (2.5 ml)] was added dropwise with stirring compound 7 (1.3 g.

Table V. Analgesic Effects of 3-Methyl-2-phenyl-5-benzothiazolineacetic Acid and Analogs of 2-Phenyl-5-benzothiazoleacetic Acid on Acetic Acid Stretching in Mice by Koster's Method

Compd no.	Drugs	$\mathbf{ED}_{\mathfrak{s0}},\mathrm{mg/kg}^{a}$
1a	2-Phenyl-5-benzothiazole- $\alpha$ -methylacetic acid	95.0 (166.3–54.3)
29	3-Methyl-2-phenyl-5- benzothiazolineacetic acid	75.0 (127.5-44.1)
9	2-Phenyl-5-benzothiazole- acetic acid	145.0(216.0-104.2)
	Phenylbutazone Aminopyrine	$\begin{array}{c} \textbf{160.0} \ (232.0 - \textbf{110.3}) \\ \textbf{86.0} \ (\textbf{126.4} - \textbf{58.5}) \end{array}$

<sup>a</sup>95% confidence limits.

0.004 mol) dissolved in absolute *i*-PrOH. MeI (0.95 g) was then added dropwise and, after 10 min, more MeI (0.95 g) was added. After refluxing for 20 min, the mixture was poured into ice-H<sub>2</sub>O and extracted with Et<sub>2</sub>O. The ether layer was washed with aqueous NaHCO<sub>3</sub>, H<sub>2</sub>O in turn, and dried over Na<sub>2</sub>SO<sub>4</sub>. Removal of the Et<sub>2</sub>O *in vacuo* gave a solid which was recrystallized (EtOH) to give 8 (1.1 g, 82.1%), mp 49-51°. Anal. (C<sub>19</sub>H<sub>16</sub>N<sub>2</sub>O<sub>2</sub>S) C, H, N.

 $\alpha$ -(2-Phenyl-5-benzothiazolyl)- $\alpha$ -methylacetonitrile (5). Method A. 8 (1.32 g, 0.004 mol) dissolved in 10% KOH-MeOH solution (10 ml) was allowed to stand for 3 hr at room temperature and then poured into H<sub>2</sub>O (7 ml). The solution was neutralized (6 N HCl) to pH 7, and the deposited solid was collected and recrystallized (EtOH) to give 5 (0.98 g, 94.5%), mp 108-109°. Anal. (C<sub>16</sub>H<sub>12</sub>N<sub>2</sub>S) C, H, N.

Method B. NaNH<sub>2</sub> (0.4 g, 0.01 mol) in dry  $C_6H_6$  (5 ml) was added to 4 (2.5 g, 0.01 mol) in dry  $C_6H_6$  (10 ml) and the mixture was heated at reflux for 3 hr with stirring. The reaction mixture was then transferred into an autocalve and MeI (2.13 g, 0.015 mol) was added. The mixture was heated at about 60° with shaking for 4 hr. After the addition of H<sub>2</sub>O to the reaction mixture, the benzene layer was washed with H<sub>2</sub>O, dried (Na<sub>2</sub>SO<sub>4</sub>), and evaporated *in vacuo* to give a solid. It was recrystallized (petroleum ether, 35-80°) twice to give 5 (0.98 g, 37.1%), mp 108-109°. Anal. (C<sub>16</sub>H<sub>12</sub>N<sub>2</sub>S) C, H, N.

 $\alpha$ -(2-Phenyl-5-benzothiazolyl)- $\alpha$ -methylacetamide (6). 5 (2.64 g, 0.01 mol) in concentrated HCl (15 ml) was stirred at 25-30° for 1 hr and then poured into ice-H<sub>2</sub>O. The deposited solid was collected, washed (10% aqueous NaHCO<sub>3</sub>, H<sub>2</sub>O in turn), and recrystallized (Me<sub>2</sub>CO-CHCl<sub>3</sub>) to give 6 (2.36 g, 88.1%), mp 191.5-192°. Anal. (C<sub>16</sub>H<sub>14</sub>N<sub>2</sub>OS) C, H, N.

Ethyl 2-Phenyl-5-benzothiazolemalonate (12). Into a mixture of 11 (51.3 g, 0.173 mol) and ethyl carbonate (70 ml) was dropwise added NaOEt [prepared from Na (3.7 g) and 70 ml of EtOH], with stirring at 100°, after which time EtOH and ethyl carbonate were removed by distillation. The residue was allowed to cool and a mixture of AcOH (12 ml) and H<sub>2</sub>O (50 ml) was poured into the reaction mixture with stirring to give a white solid, which was recrystallized (EtOH) to give 12 (50 g) (Table II).

Hydrolysis of 12. A mixture of 12 (1.23 g, 0.0036 mol) and NaOEt [prepared from Na (0.1 g) and EtOH (10 ml)] was stirred at room temperature for 1 hr. The mixture was then poured into ice-H<sub>2</sub>O and acidified (2 N HCl) to pH 4, and the precipitate was collected, washed (H<sub>2</sub>O), and recrystallized (dioxane-C<sub>6</sub>H<sub>6</sub>) to give 9 (0.9 g, 92.8%), mp 178-179°. Anal. (C<sub>15</sub>H<sub>11</sub>NO<sub>2</sub>S) C, H, N.

Ethyl  $\alpha$ -(2-Phenyl-5-benzothiazolyl)butyrate (14b). Into a mixture of 11 (5 g, 0.017 mol), NaH (65% in liquid parrafin, 0.73 g, 0.02 mol), and anhydrous monoglyme (50 ml), excess EtI was added dropwise and the mixture was heated at 55° for 2 hr. The mixture was poured onto ice to give a solid which was recrystallized (ether-petroleum ether, bp 30-70°) to give 14b (4.06 g, 79.0%), mp 55-60°. Anal. (C<sub>19</sub>H<sub>19</sub>NO<sub>2</sub>S) C, H, N.

2-Phenyl-5-benzothiazole- $\alpha$ -methylacetic Acid (1a). Route A. 6 (2.82 g, 0.01 mol) in concentrated HCl (15 ml) was heated at reflux for 1 hr. The reaction mixture was poured into ice-H<sub>2</sub>O and the deposited solid was collected, washed (H<sub>2</sub>O), and recrystallized (C<sub>6</sub>H<sub>6</sub>) to give 1a (2.58 g, 92.1%), mp 142-143°. Anal. (C<sub>16</sub>H<sub>13</sub>NO<sub>2</sub>S) C, H, N.

Route B. 5 (0.95 g, 0.0028 mol) dissolved in a mixture of dioxane (15 ml) and concentrated HCl (15 ml) was heated at reflux Table VI. Oral LD<sub>50</sub> Values in Mice

	Compd	${f LD}_{50}$ , mg/kg <sup>a</sup>
1a	2-Phenyl-5-benzothiazole- $\alpha$ -meth- ylacetic acid	1500 (1695–1327)
29	3-Methyl-2-phenyl-5-benzothia- zolineacetic acid	2900 (3451-2437)
26	2-Phenyl-5-benzothiazolepropionic acid	2700 (3240-2250)
9	2-Phenyl-5-benzothiazoleacetic acid	1365 (1406–1050)

<sup>a</sup>95% confidence limits.

for 4 hr. The mixture was evaporated in vacuo, diluted (H<sub>2</sub>O), neutralized (aqueous NaHCO<sub>3</sub>) to pH 4, extracted (CHCl<sub>3</sub>), washed (H<sub>2</sub>O), and dried (Na<sub>2</sub>SO<sub>4</sub>). The solvent was evaporated in vacuo, and the resulting residue was recrystallized (CHCl<sub>3</sub>-ligroine) to give 1a (0.51 g, 58.0%), mp 142–143°. Anal. (C<sub>16</sub>H<sub>13</sub>NO<sub>2</sub>S) C, H, N.

Route C. Into NaOEt [prepared from EtOH (26 ml) and Na (0.6 g, 0.026 mol)], 12 (8.6 g, 0.023 mol) was added. Excess MeI (7 ml) was then introduced and the mixture was refluxed for 2 hr. Evaporation *in vacuo* gave an oily product 13a, which was heated at reflux in a mixture of NaOH (4 g), H<sub>2</sub>O (30 ml), and EtOH (30 ml) for 1 hr. After evaporation of EtOH *in vacuo*, neutralization (2 N HCl) gave a solid. It was collected and recrystallized (CHCl<sub>3</sub>-ligroine) to give 1a (4.7 g, 71.3%), mp 142-143°. Anal. (C<sub>16</sub>H<sub>13</sub>NO<sub>2</sub>S) C, H, N.

**Route D.** Into a mixture of ethyl 2-phenyl-5-benzothiazoleacetate (11, 5.94 g, 0.02 mol), NaH (65% pure, liquid paraffin, 0.9 g, 0.024 mol), and anhydrous monoglyme (50 ml), excess MeI was added and heated at 50-53° with stirring for 3 hr. The mixture was poured onto ice to give an oily product which was extracted (Et<sub>2</sub>O) and dried (Na<sub>2</sub>SO<sub>4</sub>), followed by evaporation *in vacuo* to give a solid. Recrystallization (EtOH) gave ethyl  $\alpha$ -(2-phenyl-5benzothiazolyl)propionate (14a, 1.56 g) (Table II).

14a (1.24 g, 0.04 mol) was heated at reflux in 10% aqueous NaOH for 1.5 hr, followed by acidification (AcOH) to pH 5 to give a white solid. It was collected, washed (H<sub>2</sub>O), and recrystallized (CHCl<sub>3</sub>-ligroine) to give 1a (1.08 g, 95.6%), mp 142-143°. Anal. (C<sub>16</sub>H<sub>13</sub>NO<sub>2</sub>S) C, H, N.

**Route F.** Into a mixture of absolute THF (10 ml) and diisopropylamine (4 g, 0.04 mol), butyllithium in hexane (25.6 ml, 0.04 mol, 1.0 g of BuLi/10 ml of hexane) was added dropwise with stirring at 0-5° under nitrogen atmosphere. After which time the temperature was kept at 0° and 9 (5.58 g, 0.02 mol) in absolute THF (15 ml) was dropwise added and stirring was continued for a further 30 min at 0°. Excess MeI was then added into the resulting mixture and the reaction mixture was stirred at room temperature for 2 hr to give a white solid 10 (2.7 g). 10 (1.45 g, 0.005 mol) was dissolved in H<sub>2</sub>O (5 ml), followed by acidification (AcOH) to give a solid. Recrystallization (CHCl<sub>3</sub>-ligroine) gave 1a (1.38 g, 97.2%), mp 142-143°. Anal. (C<sub>16</sub>H<sub>13</sub>NO<sub>2</sub>S) C, H, N.

2-Phenyl-5-benzothiazole- $\alpha$ -ethylacetic Acid (2). Route C. Into NaOEt [prepared from EtOH (26 ml) and Na (0.6 g, 0.026 mol)] 12 (8.6 g, 0.023 mol) was added. Excess EtI (8 ml) was then added dropwise to the mixture and the reaction mixture was refluxed for 2 hr. Evaporation *in vacuo* gave an oily product (13b), which was heated at reflux in a mixture of NaOH (4 g), H<sub>2</sub>O (30 ml), and EtOH (30 ml) for 1 hr. After evaporation of EtOH *in vacuo*, neutralization (2 N HCl) gave a solid which was collected and recrystallized (AcOEt) to give 2 (4.96 g, 75.4%), mp 139-140°. Anal. (C<sub>17</sub>H<sub>15</sub>NO<sub>2</sub>S) C, H, N.

**Route D.** 14b (3.25 g, 0.01 mol) was heated at reflux in 10% aqueous NaOH for 1.5 hr, followed by acidification (AcOH) to pH 4 to yield a white solid. This was collected, washed ( $H_2O$ ), and recrystallized (AcOEt) to give 2 (2.86 g) (Table II).

 $\alpha$ -(2-Pheny1-5-benzothiazolyl)- $\alpha$ -methylpropionic Acid (3). Route E. 11 (1.0 g, 0.0034 mol) was dissolved in absolute monoglyme (15 ml). Into the stirred mixture, NaH (65% pure, 0.6 g, 0.017 mol) and then excess MeI were added. The mixture was heated at reflux for 1 hr, followed by pouring onto ice to give an oily product (15). The oil was extracted with Et<sub>2</sub>O and dried (Na<sub>2</sub>SO<sub>4</sub>), and the solvent was evaporated *in vacuo*. The residue was heated at reflux in 10% aqueous NaOH for 1.5 hr, followed by acidification (HCl) to give 3 (0.58 g) (Table II).

Ethyl  $\alpha$ -(4-Chlorophenyl)- $\alpha$ -cyanoacetate (17). Into a mixture of *p*-chlorophenylacetonitrile (16, 400 g, 2.66 mol) and ethyl car-

bonate (3000 ml), sodium ethoxide [prepared from Na (60 g, 2.66 mol) and absolute EtOH (1440 ml)] was added and the reaction mixture was kept at 80–90° under reduced pressure using an aspirator for 3.5 hr. The mixture was poured into ice-H<sub>2</sub>O (10 l.) and acidified (AcOH) to pH 5. The oily product was separated and the aqueous layer was shaken with C<sub>6</sub>H<sub>6</sub>. The C<sub>6</sub>H<sub>6</sub> solution and previous oily product was combined and extracted with 10% aqueous NaOH solution. The alkaline layer was acidified (AcOH) to pH 5 and the organic layer was separated. The aqueous layer was extracted (C<sub>6</sub>H<sub>6</sub>) and the benzene solution was again combined with the previous organic layer. The organic layer was distilled under reduced pressure to yield 17 (457 g, 77.0%), bp 144-148° (1.0–1.5 mm). Anal. (C<sub>11</sub>H<sub>10</sub>ClNO<sub>2</sub>) C, H, N.

 $\alpha$ -(4-Chlorophenyl)- $\alpha$ -methylacetonitrile (19). A mixture of Na (39.6 g, 1.72 mol) and i-PrOH (660 ml) was heated at reflux for 30 min and then cooled to room temperature. Into the reaction, a mixture of 17 (352 g, 1.57 mol) and MeI (387 g, 2.53 mol) in *i*-PrOH (480 ml) was added with stirring. After 10 min, MeI (387 g, 2.53 mol) was again added and the mixture was heated at reflux for 15 min. The reaction mixture was poured into H<sub>2</sub>O (10 1.), followed by extraction into  $C_6H_6$  ( $\hat{6}$  1.). After drying  $(Na_2SO_4)$ , the solvent was evaporated in vacuo and the residue was added into a mixture of EtOH (1750 ml) and KOH (212 g) and the mixture was allowed to stand at room temperature with stirring for 3 hr. K<sub>2</sub>CO<sub>3</sub> deposited was filtered out. The filtrate was neutralized (concentrated HCl) to pH 7, followed by concentration in vacuo after drying (Na<sub>2</sub>SO<sub>4</sub>). The concentrate was distilled under reduced pressure to yield 19 (210 g, 80.5%), bp 84-86° (0.45 mm). Anal. (C9H8ClN) C, H, N.

 $\alpha$ -(4-Chloro-3-nitrophenyl)- $\alpha$ -methylacetonitrile (20). Into 19 (260 g, 1.57 mol) fuming HNO<sub>3</sub> (d 1.52, 1240 g, 19.7 mol) was added dropwise with vigorous stirring for 3.5 hr while the temperature was kept below 5°. After the complete addition of HNO<sub>3</sub>, stirring was continued for 3.5 hr at room temperature. The mixture was poured into ice-H<sub>2</sub>O (10 l.) to give a solid, which was collected, washed (H<sub>2</sub>O), and recrystallized (ether) to give 20 (235 g, 73.0%), mp 34-35° Anal. (C<sub>9</sub>H<sub>7</sub>ClN<sub>2</sub>O<sub>2</sub>) C, H, N.

 $\alpha$ -(4-Chloro-3-nitrophenyl)propionic Acid (21). 20 (100 g, 0.6 mol) was heated at reflux in concentrated HCl (1.5 l.) for 13 hr and then for 12 hr more after an addition of 1 l. of concentrated HCl. The mixture was poured into ice-H<sub>2</sub>O (10 l.) to give a crystalline solid which was collected, washed (H<sub>2</sub>O), and recrystallized (ligroine-C<sub>6</sub>H<sub>6</sub>) to give 21 (104 g, 95.9%), mp 82.5-83.5°. Anal. (C<sub>9</sub>H<sub>8</sub>ClNO<sub>4</sub>) C, H, N.

3-Benzoylamino-4-benzoylthiophenyl- $\alpha$ -methylacetic Acid (22). 21 (40 g, 0.174 mol) was dissolved in a mixture of NaOH (7 g) and H<sub>2</sub>O (130 ml). Into the resulting mixture was added dropwise Na<sub>2</sub>S·9H<sub>2</sub>O (104 g, 0.433 mol) in H<sub>2</sub>O (170 ml) and the reaction mixture was heated at reflux for 10 hr. After which time the reaction mixture was chilled to below 5° and benzoyl chloride (53.0 g, 0.377 mol) was added with stirring. After the addition of benzoyl chloride, stirring was continued for 5.5 hr at room temperature. The reaction mixture was allowed to stand in refrigerator overnight; the precipitate was collected and suspended in H<sub>2</sub>O (200 ml). The suspension was acidified (AcOH) and the deposited solid was collected, washed (H<sub>2</sub>O), and recrystallized (*n*-PrOH) to give 22 (43.1 g, 61.0%), mp 158-159°. Anal. (C<sub>23</sub>H<sub>19</sub>NO<sub>4</sub>S) C. H, N.

Route G. 22 (2.0 g, 0.005 mol) was dissolved in a mixture of NaOH (0.59 g, 0.014 mol),  $H_2O$  (1.7 ml), and MeOH (17 ml). The resulting mixture was allowed to stand overnight at room temperature and acidified (2 N HCl) to pH 2–3. The precipitate was collected, washed (hot water), and recrystallized (CHCl<sub>3</sub>-ligroine) to give 1a (1.0 g, 72.0%), mp 142-143°. Anal. (C<sub>16</sub>H<sub>13</sub>NO<sub>2</sub>S) C, H, N.

Bis[2-amino-4-(1-carboxy)ethylphenyl] Disulfide (23). 21 (40 g, 0.18 mol) was dissolved in  $H_2O$  (130 ml) containing NaOH (8.0 g, 0.2 mol) and into the mixture  $Na_2S\cdot9H_2O$  (108 g, 0.45 mol) in  $H_2O$  was dropwise added, followed by heating at reflux for 10 hr. The mixture was cooled to 5°, acidified (AcOH) to pH 6.5, and filtered with charcoal. The filtrate was acidified (AcOH) to pH 4, followed by extraction with ether. The ethereal layer was dried ( $Na_2SO_4$ ) and evaporated *in vacuo* to give a crude solid which

was recrystallized (dioxane-ligroine) to give 23 (7.0 g, 88.5%), mp 167-168°. Anal. ( $C_{18}H_{20}N_2O_4S_2$ ) C, H, N.

General Method for 2-Substituted 5-Benzothiazole- $\alpha$ -methylacetic Acids (1a-j). A mixture of 23 (0.002 mol), the corresponding aldehyde (0.004 mol), and pyridine (5 ml) was heated at reflux for 4 hr. The mixture was poured onto ice and concentrated HCl (15 ml) to yield a solid which was collected, washed (H<sub>2</sub>O), and recrystallized from appropriate solvents to give the product in a moderate yield as shown in Table I.

Isopropyl  $\alpha$ -(2-Phenyl-5-benzothiazolyl)propionate (30). 1a (2.83 g, 0.01 mol) was heated at reflux in the presence of a few drops of concentrated H<sub>2</sub>SO<sub>4</sub> in *i*-PrOH (15 ml). The mixture was treated as above and recrystallized from MeOH to give 30 (2.94 g) (Table II).

**2-Phenyl-5-benzothiazolepropionitrile** (25). A mixture of 2-phenyl-5-(2-chloroethyl)benzothiazole<sup>1</sup> (24, 55 g, 0.02 mol), KCN (1.6 g, 0.025 mol), and DMSO (20 ml) was heated at 105-110° for 2 hr. Ice was added into the mixture to give a solid which was collected, washed (H<sub>2</sub>O). and recrystallized (CHCl<sub>3</sub>) to give 24 (4.2 g, 86.8%), mp 144-145°. Anal. (C<sub>16</sub>H<sub>12</sub>N<sub>2</sub>S) C, H, N.

2-Phenyl-5-benzothiazolepropionic Acid (26). 25 (2.64 g, 0.01 mol) was heated at reflux in concentrated HCl (20 ml) for 2.5 hr, and the mixture was poured into ice-H<sub>2</sub>O to give a solid. This was collected, washed (H<sub>2</sub>O), and recrystallized (CHCl<sub>3</sub>) to give 26 (1.99 g) (Table II).

5-Carboxymethyl-3-methyl-2-phenylbenzothiazolium Iodide (27a). A mixture of 9 (2.69 g, 0.01 mol) and MeI (40 g, 0.26 mol) was heated at 100° in an autoclave for 3 hr. A crystalline solid precipitated on cooling. It was recrystallized (MeOH) to give 27a (1.88 g, 45.7%), mp  $\sim 200^{\circ}$  dec. Anal. (C<sub>16</sub>H<sub>14</sub>INO<sub>2</sub>S) C, H, N.

Methyl 3-Methyl-2-phenyl-5-benzothiazolineacetate (28). A mixture of 9 (2.69 g, 0.01 mol), MeOH (60 ml), and excess MeI was heated at 100° in the presence of a few drops of concentrated  $H_2SO_4$  in an autoclave for 3 hr. Upon cooling, a solid (27b) was obtained which was collected and suspended in MeOH (30 ml). Into the stirring suspension, excess NaBH<sub>4</sub> was added and then the mixture was heated at reflux for 15 min. After evaporation *in vacuo*, an excess of water was added, and the crystals precipitated were collected and recrystallized (MeOH) to give 28 (2.47 g) (Table III).

3-Methyl-2-phenyl-5-benzothiazolineacetic Acid (29). Method A. 27a (410 mg, 0.001 mol) was suspended in a mixture of absolute  $Et_2O$  (10 ml) and dioxane (5 ml), and into the stirred suspension excess NaBH<sub>4</sub> was added followed by heating at 40° on an oil bath for 20 min. After evaporation *in vacuo*, an excess of water was added, and the precipitated crystals were collected and recrystallized (C<sub>6</sub>H<sub>6</sub>) to give 29 (180 mg, 63.1%), mp 129–130°. Anal. (C<sub>16</sub>H<sub>15</sub>NO<sub>2</sub>S) C, H, N.

Method B. 28 (2 g, 0.006 mol) in a mixture of KOH (1.5 g) and MeOH (50 ml) was heated at reflux for 2 hr. After evaporation of the solvent *in vacuo*, the resulting residue was suspended in H<sub>2</sub>O, and the suspension acidified (AcOH) to give a white solid. It was recrystallized ( $C_6H_6$ ) to give 29 (1.8 g) (Table III).

Acknowledgment. The authors wish to thank Dr. K. Kitahara, Director of this Department of Research and Development, for many helpful discussions and suggestions during this work. Thanks are given to Mr. S. Asao and Mr. S. Hasegawa for nmr, ir, and elemental analyses. We also appreciate the help given by Dr. H. C. Hsu and Mr. F. H. S. Liu in the preparation of the manuscript and Miss T. Hayano for the typing of it.

#### References

- J. Wada, T. Suzuki, M. Iwasaki, H. Miyamatsu, S. Ueno, and M. Shimizu, J. Med. Chem., 16, 930 (1973).
- (2) C. A. Winter, E. A. Risley, and G. W. Nuss, Proc. Soc. Exp. Biol. Med., 111, 544 (1962); J. Pharmacol. Exp. Ther., 141, 369 (1963).
- (3) R. Koster, M. Anderson, and E. J. de Beer, Fed. Proc., Fed. Amer. Soc. Exp. Biol., 18, 412 (1959).
- (4) J. T. Litchfield, Jr., and F. Wilcoxon, J. Pharmacol. Exp. Ther., 96, 99 (1949).